

SBT30L150CT/FCT/DC

LOW VF SCHOTTKY RECTIFIER





TO-220AB/CT


TO-220F/FCT

FEATURES

- Low forward voltage
- High current capability
- High forward surge capability
- Low power losses, High efficiency
- Guarding for over voltage protection







TO-263/DC

PIN 1	○ →	7
DILLO		\vdash
PIN 3	→	PIN 2

APPLICATIONS

Low VF Schottky barrier rectifier are designed for high frequency, miniature switched mode power supplies such as adapters ,lighting and on-board DC/DC conerters

MECHANICAL DATA

• Case: Molded plastic • Polarity: As marked • Mounting Position: Any

• Molded Plastic: UL Flammability Classification Rating 94V-0 • Lead free in compliance with EU RoHS 2011/65/EU directive

• Solder bath temperature 275°C maximum, 10s per JESD 22-B106

Primary Characteristic				
I _o	2*15A			
V_{RRM}	150V			
I _{FSM}	450A			
V _F	0.68V			
T _J max	175℃			

Maximum Ratings (Per Le	eg) at Ta=25	5°C unless	otherwise specified	
Characteristics		Symbol	Value	Unit
Maximum Repetitive Peak Reverse Voltage		V_{RRM}	150	V
Working Peak Reverse Voltage		V_{RWM}	150	V
Maximum DC Blocking Voltage		V_{DC}	150	V
Maximum Average Forward Rectified	Per Leg	_	15	Δ.
Current	Total	'o	30	Α
Peak Forward Surge Current,8.3 ms Single Half Sine-wave Superimposed on Rated Load (JEDEC method)		I _{FSM}	450	А
Operating Temperature Range		TJ	175	°C
Storage Temperature Range		T _{STG}	-40 to +175	°C
Typical Thermal Resistance (Note1)				
TO-220AB,TO-263		R _{0 JC}	2	°C/W
TO-220F			4	
·			<u> </u>	

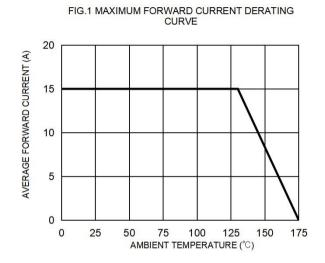
Note1: Thermal resistance from Junction to case per leg mounted on heatsink.

Electrical Characteristics (Per Leg) unless otherwise specified					
Characteristics		Symbol	Value		Unit
Forward Voltage Drop(Note2)			Тур.	Max.	
at I _F =10A	TA=25°C	V _F	0.76	-	V
	TA=125°C		0.63	-	
at I _F =15A	TA=25°C		0.79	0.82	
	TA=125°C		0.68	-	
Maximum Reverse Current at V _R =150V	TA=25°C	- I _R	5	10	μΑ
	TA=125°C		3	-	mA

Note2:Pulse test: 300 µs pulse width, 1 % duty cycle



RATINGS AND CHARACTERISTIC CURVES



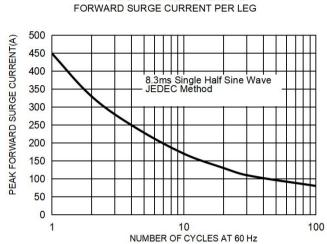
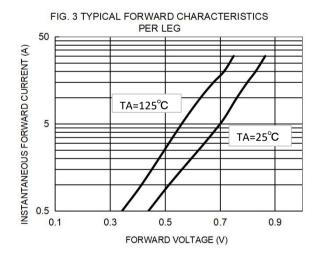
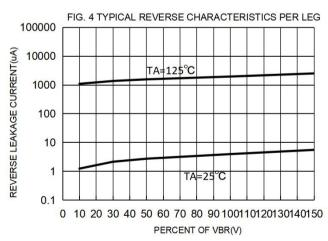


FIG. 2 MAXIMUM NON-REPETITIVE

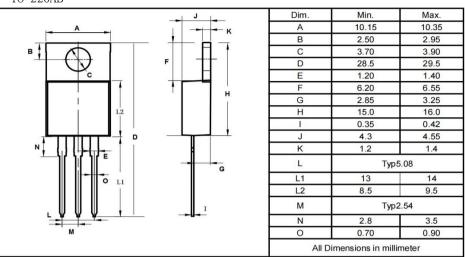




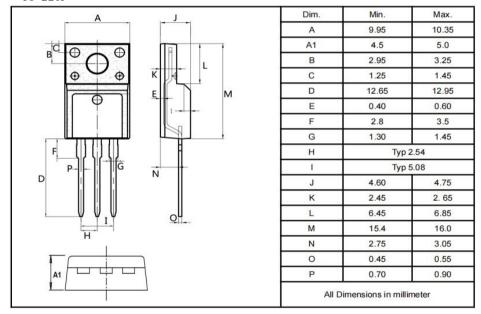
SBT30L150CT/FCT/DC

Package Outline Dimensions millimeters

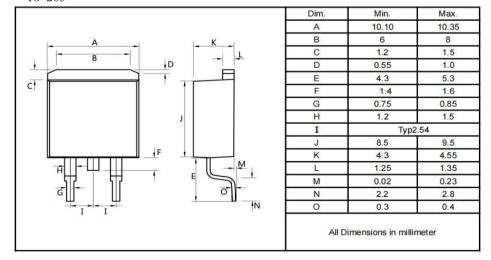
TO-220AB



TO-220F



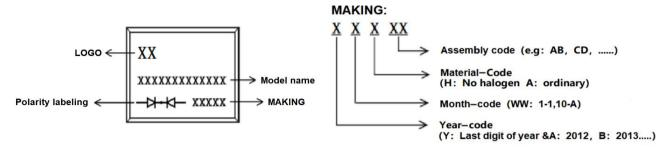
TO-263





SBT30L150CT/FCT/DC

Marking on the body



Ordering information					
Part Number	Package	Unit Weight	Base Quantity	Delivery mode	
SBT30L150CT	TO-220AB	0.07oz(1.96g)	50 pcs / tube	1000pcs/box 5000pcs/carton	
SBT30L150FCT	TO-220F	0.06oz(1.74g)	50 pcs / tube	1000pcs/box 5000pcs/carton	
SBT30L150DC	TO-263	0.04oz(1.16g)	50 pcs / tube	1000pcs/box 5000pcs/carton	
SBT30L150DC-R	TO-263	0.04oz(1.16g)	800 pcs / reel	1600pcs/box 8000pcs/carton	

Note: For Halogen Free molding compound, add "H" suffix to part number above.

packing instruction

PKG	最小包装	内盒	外箱	
TO-220AB TO-220F TO-263			Bac Bac Bac Bac	
	50pcs/管	1000pcs/盒	5000pcs/箱	
TO-263-R				
	800pcs/盘	1600pcs/盒	8000pcs/箱	

Notice

- 1. All product, product specifications and data are subject to change without notice to improve. The right to explain is owned by LINGXUN electronics company.
- 2. Confirm that operation temperature is within the specified range described in the product specification. Avoid applying power exceeding normal rated power;

exceeding the power rating under steady-state loading condition may negatively affect product performance and reliability.

3. LINGXUN electronics shall not be in any way responsible or liable for failure induced under deviant condition from what is defined in this document.