# Miniature connectors



Product description M16 Male panel mount connector, Contacts: 3 (03-a), unshielded, solder, IP40, front fastened

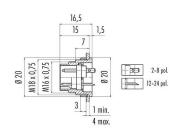
Area series 680
Part no. 09 0307 80 03

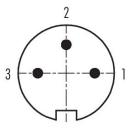
#### Illustration

### **Scale drawing**

### Contact arrangement (Plug-in side)







You can find the component part drawing and assembly instructions on the next page.

#### **Technical data**

#### General features

Part no.	09 0307 80 03
Connector design	Male panel mount connector
Type standard	DIN EN 61076-2-106
Version	Connector pin straight
Connector locking system	screw
Termination	solder
Degree of protection	IP40
Cross-sectional area	0.75 mm <sup>2</sup> / AWG 18
Temperature range from/to	-40 °C / 85 °C
Mechanical operation	> 500 Mating cycles
Weight (g)	10.65
Customs tariff number	85369010
Country of Origin	DE

### **Electrical parameters**

Rated voltage	250 V
Rated impulse voltage	1500 V
Rated current	7.0 A
Insulation resistance	$\geq 10^{10} \Omega$
Pollution degree	1
Overvoltage category	1
Insulating material group	III
EMC compliance	unshielded

# Miniature connectors



Product description M16 Male panel mount connector, Contacts: 3 (03-a), unshielded, solder, IP40, front fastened

Area series 680
Part no. 09 0307 80 03

#### Material

Housing material	Zinc die-cast nickel-plated
Contact body material	PBT (UL94 V-0)
Contact material	CuZn (brass)
Contact plating	Ag (silver)
REACH SVHC	CAS 7439-92-1 (Lead)
SCIP number	3e483f29-622b-462f-a3cf-28be63a50c22

#### Classifications

eCl@ss 11.1	27-44-01-09
ETIM 9.0	EC003569

# Miniature connectors

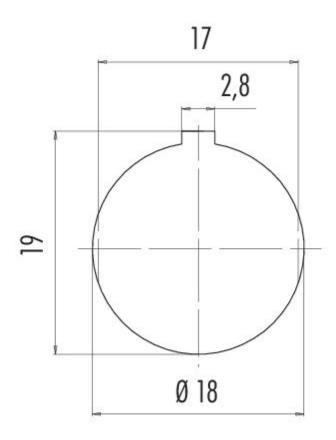


Product description

M16 Male panel mount connector, Contacts: 3 (03-a), unshielded, solder, IP40, front fastened

Area Part no. series 680 09 0307 80 03

## Assembly instructions / Panel cut-out



# Miniature connectors

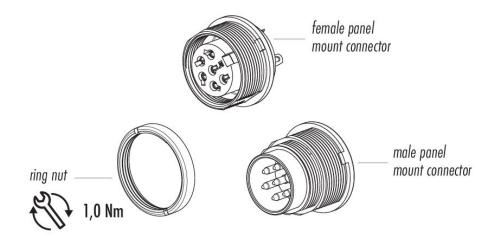


Product description

M16 Male panel mount connector, Contacts: 3 (03-a), unshielded, solder, IP40, front fastened

Area Part no. series 680 09 0307 80 03

### **Component part drawing**



### Miniature connectors



Product description M16 Male panel mount connector, Contacts: 3 (03-a), unshielded, solder, IP40, front fastened

Area series 680
Part no. 09 0307 80 03

#### **Security notices**

The connector must not be plugged or unplugged under load. Non-observance and improper use can result in personal injury.

The connectors have been developed for applications in plant engineering, control and electrical equipment construction. The user is responsible for checking whether the connectors can also be used in other areas of application.

Connectors which are used in circuits with voltages dangerous to the touch may only be installed and used by, or under the supervision of, persons with electrical engineering training, taking into account the applicable regulations and standards.

The user must take suitable safety precautions to ensure that the connector cannot be accidentally disconnected.

The plug connector is not suitable for mains voltages Please observe the pollution degree and the overvoltage category. For further information, please refer to the download center "Technical Information".

To lock the cable connector with the device connector, the threaded ring is tightened "hand-tight" (approx. 60 cNm).