

# Double Pole, Electrically Held, 1 Amp and Less (Continued)

#### MGA, MGAD, MGADD

#### MGA

Standard .100 Grid High Performance Relay Qualified to MIL-R-39016/17



**Terminal View** 

#### **Product Facts**

- Hermetically sealed
- High shock & vibration ratings
- **■** Mounting pads
- **■** Excellent RF switching

#### MGAD

Standard .100 Grid Diode Suppressed High Performance Relay Qualified to

MIL-R-39016/18



**Terminal View** 

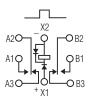
#### **Product Facts**

- Suppression diode
- Hermetically sealed
- High shock & vibration ratings
- Mounting pads
- Excellent RF switching

#### MGADD

Standard .100 Grid Diode Suppressed/Protected High Performance Relay

Qualified to MIL-R-39016/19



**Terminal View** 

#### **Product Facts**

- Suppression & protection diodes
- Hermetically sealed
- High shock & vibration ratings
- **■** Mounting pads
- Excellent RF switching

## Electrical Characteristics Contact Arrangement —

2 Form C (DPDT)

#### Contact Material —

Stationary — Gold/platinum/palladium/silver (gold plated) Moveable —

Gold/platinum/palladium/silver (gold plated)

## Contact Resistance —

Before Life — 100 milliohms max. (measured @ 10 mA @ 6 Vdc) After Life — 200 milliohms max. (measured @ 1 A @ 28 Vdc)

# **Mechanical Life Expectancy** — 1 million operations

Coil Voltage — 5 to 26.5 Vdc

**Duty Cycle** — Continuous

**Pick-up Voltage** — Approximately 50% of nominal coil voltage

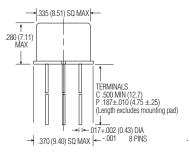
Pick-up Sensitivity — 130 mW max. @ 25°C

## **Contact Ratings**

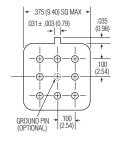
Contact Load	Туре	Operations Min.	
1.0 A @ 28 Vdc	Resistive	100,000	
250 mA @ 115 Vac, 60 Hz & 400 Hz	Resistive (case not grounded)	100,000	
100 mA @ 115 Vac, 60 Hz & 400 Hz	Resistive	100,000	
0.2 A @ 28 Vdc	Inductive (0.32 Henry)	100,000	
0.1 A @ 28 Vdc	Lamp	100,000	
30 μA @ 50 mVdc	Low Level	1,000,000	
0.1 A @ 28 Vdc	Intermediate Current	50,000	



MGA



MGA/MGAD/MGADD Enclosure



MGA/MGAD/MGADD Header



# Double Pole, Electrically Held, 1 Amp and Less (Continued)

# MGA, MGAD, MGADD (Continued)

## **Operating Characteristics**

#### Timing -

Operate Time — 2.0 ms max.
Release Time —
MGA — 1.5 ms max.
MGAD/MGADD — 4.0 ms max.
(suppression diode, protection/
suppression diodes)

Contact Bounce — 1.5 ms max.

Dielectric Withstanding Voltage —

Between Open Contacts — 500 Vrms 60 Hz Between Adjacent Contacts — 500 Vrms 60 Hz Between Contacts & Coil — 500 Vrms 60 Hz

#### Insulation Resistance —

10,000 megohms min. @ 500 Vdc 1,000 megohms @ 500 Vdc (coil to case @ +125°C)

## **Environmental Characteristics**

# Temperature Range —

-65°C to +125°C

#### Weight -

0.09 oz. (2.55 gms) 0.129 oz. (3.45 gms) w/ mounting pad

## Vibration Resistance —

30 G's, 10 to 3,000 Hz

# Shock Resistance -

75 G's, 6 ±1 ms max.

#### QPL Approval -

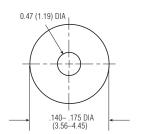
MIL-R-39016/17 (JMGA) MIL-R-39016/18 (JMGAD) MIL-R-39016/19 (JMGADD)

# Semiconductor Characteristics

#### Diode -

100 Vdc peak inverse voltage (PIV) 1.0 Vdc max. transient voltage





#### MGA/MGAD/MGADD Mounting Pad

## **Coil Data**

Nom. Coil Voltage (Vdc)	Coil Resistance in Ohms ±10% @ 25°C (Note)	Coil Circuit Current mA (Max.) (Note)	Coil Circuit Current mA (Min.) (Note)	Pickup Voltage Vdc (Max.) @ 25°C	Pickup Voltage Vdc (Max.) @ 125°C	Drop-Out Voltage Vdc (Min.) @ 25°C	Drop-Out Voltage Vdc (Min.) @ -65°C	Nom. Coil Power (mW) @ 25°C	Max. Coil Voltage	Coil Desig.
MGA/MGAD										
5.0	50	n/a	n/a	2.7	3.5	0.22	0.14	500	5.8	5
6.0	98	n/a	n/a	3.5	4.5	0.28	0.18	367	8.0	6
9.0	220	n/a	n/a	5.3	6.8	0.54	0.35	368	12.0	9
12.0	390	n/a	n/a	7.0	9.0	0.63	0.41	369	16.0	12
18.0	880	n/a	n/a	10.5	13.5	0.91	0.59	368	24.0	18
26.5	1,560	n/a	n/a	14.2	18.0	1.37	0.89	450	32.0	26
MGADD										
5.0	39	128.2	93.2	3.2	4.0	0.6	0.6	641	5.8	5
6.0	78	78.3	58.3	4.0	5.0	0.7	0.7	462	8.0	6
9.0	220	42.9	33.0	6.3	7.8	0.9	0.8	368	12.0	9
12.0	390	32.8	25.6	8.0	10.0	1.1	0.9	369	16.0	12
18.0	880	22.1	17.5	11.5	14.5	1.4	1.1	368	24.0	18
26.5	1,560	18.5	14.8	15.2	19.0	1.8	1.4	450	32.0	26

Note: Coil resistance not directly measurable. Coil current should be within limits shown when tested at nominal voltage at 25°C for 5 seconds max.

## **Ordering Instructions**

Catalog-selected Relays: The catalog number is derived by choosing the proper CODE for each of the relay characteristics in the order in which the codes are listed.

Specifying a Part Number Example:	Type	<u>Terminals</u>	<u>Diodes</u>	<b>Ground Pins</b>	<u>Coils</u>	<b>Mounting Pads</b>
	MGA	С	D	G	-26	W

<sup>\*</sup> The part number example shown on this page is for catalog items. For a list of specific QPL part numbers, please see the index in Section 15.

# **Mouser Electronics**

**Authorized Distributor** 

Click to View Pricing, Inventory, Delivery & Lifecycle Information:

TE Connectivity:

JMGACDD-12P