

Product description

M16 Female panel mount connector, Contacts: 19 (19-a), unshielded, THT, IP67, UL, front fastened

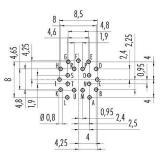
Area Part no. series 723 09 0464 90 19

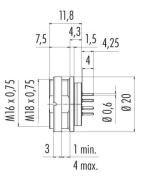
Illustration

Conductor layout

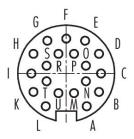
Scale drawing







Contact arrangement (Plug-in side)



You can find the component part drawing and assembly instructions on the next page.

Technical data

General features

Part no.

Connector design Type standard Version



Female panel mount connector DIN EN 61076-2-106 Connector socket straight





Product description

M16 Female panel mount connector, Contacts: 19 (19-a), unshielded, THT, IP67, UL, front fastened

Area Part no. series 723 09 0464 90 19

Connector locking system	screw	
Termination	THT	
Degree of protection	IP67	
Temperature range from/to	-40 °C / 95 °C	
Mechanical operation	> 500 Mating cycles	
Weight (g)	8.88	
Customs tariff number	85369010	
Country of Origin	DE	

Electrical parameters

Rated voltage	60 V
Rated impulse voltage	500 V
Rated current	3,0 A
Insulation resistance	$\geq 10^{10} \Omega$
Pollution degree	1
Overvoltage category	1
Insulating material group	III
EMC compliance	unshielded

Material

Housing material	Zinc die-cast nickel-plated
Contact body material	PBT (UL94 V-0)
Contact material	CuSn (bronze)
Contact plating	Au (gold)
REACH SVHC	CAS 7439-92-1 (Lead)
SCIP number	c364e469-264d-4372-be94-37c961ff4788

Authorization/approvals

Approvals

UL

Classifications

eCl@ss 11.1 ETIM 9.0 27-44-01-09 EC003569



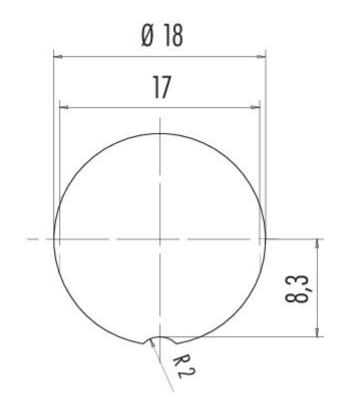


Product description

M16 Female panel mount connector, Contacts: 19 (19-a), unshielded, THT, IP67, UL, front fastened

Area Part no. series 723 09 0464 90 19

Assembly instructions / Panel cut-out





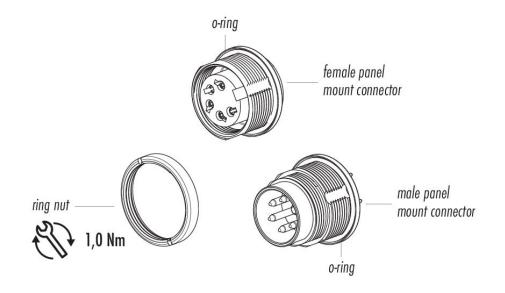


Product description

M16 Female panel mount connector, Contacts: 19 (19-a), unshielded, THT, IP67, UL, front fastened

Area Part no. series 723 09 0464 90 19

Component part drawing







Product description

M16 Female panel mount connector, Contacts: 19 (19-a), unshielded, THT, IP67, UL, front fastened

Area Part no. series 723 09 0464 90 19

Security notices

The connector must not be plugged or unplugged under load. Non-observance and improper use can result in personal injury.

The connectors have been developed for applications in plant engineering, control and electrical equipment construction. The user is responsible for checking whether the connectors can also be used in other areas of application.

Connectors which are used in circuits with voltages dangerous to the touch may only be installed and used by, or under the supervision of, persons with electrical engineering training, taking into account the applicable regulations and standards.

Plug connectors with enclosure protection IP67 and IP68 are not suitable for use under water. When used outdoors, the plug connectors must be protected separately against corrosion. For further information on the IP protection classes, please refer to the "Technical Information" download centre.

The plug connector is not suitable for mains voltages Please observe the pollution degree and the overvoltage category. For further information, please refer to the download center "Technical Information".

To lock the cable connector with the device connector, the threaded ring is tightened "hand-tight" (approx. 60 cNm).

