

AVX industrial/transportation grade insulation displacement connectors (IDC) have been proven in the market for over ten years. Providing a very simple one-step termination process, these connectors proved a robust wire-to-board (WTB) termination in harsh applications.

The 9176-800 series has been developed specifically for 22-28AWG discrete wires in size critical applications. By reducing the "Z" axis height by 1.0mm and the overall volume by up to 50%, this new package size is an ideal choice in space constrained applications over previous IDC connectors. In addition, an expanded size range is available starting from a 1 position up to 4 positions in each wire gauge. The entire range provides new packaging solutions in industrial, medical and transportation applications such as smart metering, LED lighting, industrial controls and portable monitoring and measurement devices.

#### APPLICATIONS

- · Connecting discrete wires and components to a PCB
- Bringing power and signals onto a PCB
- Daisy chaining or interconnecting PCB's together
- Application Notes: Refer to 201-01-216

FEATURES AND BENEFITS

- Redundant and fatigue resistant phosphor bronze material provides a gas tight, cold welded connection to the wire
- IDC connectors can be potted or over molded to encapsulate electronic modules and provide environmental protection
- The 1p version is available in industry standard colors to match individual wires for error free wire termination

#### **ELECTRICAL**

- Current Rating: 22AWG: 6 amps 24AWG: 5 amps 26AWG: 4 amps 28AWG: 3 amps
- Voltage Rating: 1p: 600V 2p-4p: 100V
- Durability: 1 Cycle

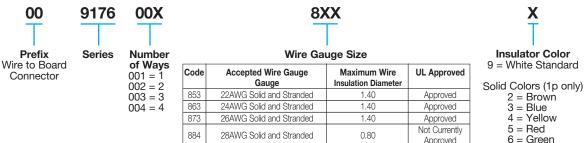
### **HOW TO ORDER**

#### **ENVIRONMENTAL**

• Operating Temperature: -40°C to +125°C

#### **MECHANICAL**

- Insulator Material: Glass-Filled Nylon 46; UL94V0
- Contact Material: Phosphor Bronze
- Plating: Lead-Free Tin Over Nickel





9 = White Standard

**Plating Option** 06 = Pure Tin All Over Nickel

06

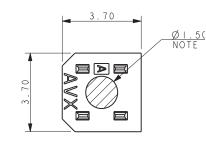
2 = Brown3 = Blue

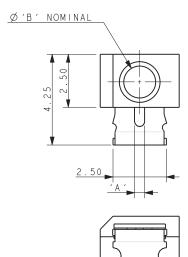
- 6 = Green 7 = Orange
- 8 = Black



#### 00-9176-001-8X3-X06

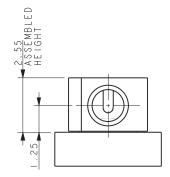
**1 WAY** 

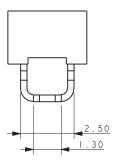




PART NUMBER WIRE GAUGE в Α See page 54 00-9176-001-853-X06 22AWG Solid and Stranded 1.50 0.47 00-9176-001-863-X06 24AWG Solid and Stranded 1.50 0.37 00-9176-001-873-X06 26AWG Solid and Stranded 1.50 0.28 00-9176-001-884-X06 28AWG Solid and Stranded 0.90 0.20

### SUGGESTED PCB LAYOUT

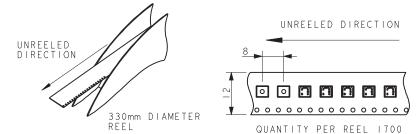


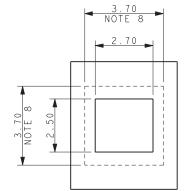


#### NOTES:

- 1. 1 WAY CONNECTOR FOR IDC WIRE TO BOARD CONNECTOR.
- CONTACT/CAP TO MATCH 22AWG TO 26AWG STRANDED AND SOLID WIRE, MAXIMUM INSULATOR 1.40 DIAMETER. ALSO 28AWG WIRES OF MAXIMUM INSULATION 0.80MM DIAMETER.
- 3. FLAT FACE ON TOP OF CAP TO AID PICK AND PLACE ASSEMBLY.
- 4. FOR FULL PRODUCT SPECIFICATION REFER TO AVX SPEC 201-01-215.
- 5. ASSEMBLY PROCEDURE, REFER TO APPLICATION NOTES 201-01-216.
- 6. GENERAL TOLERANCE ±0.20 UNLESS STATED.
- 7. PACKED IN TAPE AND REEL, QUANTITY PER REEL 1700.
- 8. CONNECTOR OUTLINE.
- 9. CONTACT MATERIAL: TIN PLATED COPPER ALLOY.
- 10. INSULATOR MATERIAL: HIGH TEMPERATURE NYLON, GLASS FILLED. UL94 V-0, COLOR REFER TO PAGE 54.
- 11. PRODUCT CODES FOR 22AWG TO 26AWG UL REFERENCE E90723 (US AND CANDADA). 28AWG HAS NOT YET GAINED APPROVAL.

#### **PACKING DETAILS**



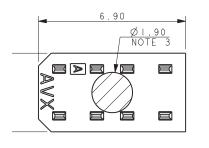


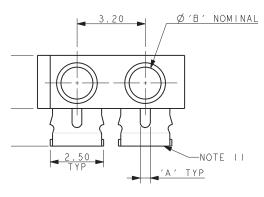


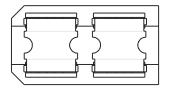


#### 00-9176-001-8X3-X06

**2 WAY** 

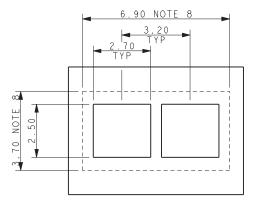


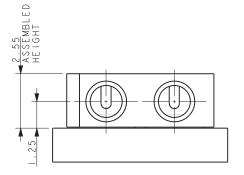


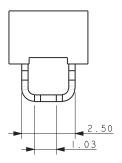


PART NUMBER See page 54	WIRE GAUGE	в	Α
00-9176-001-853-X06	22AWG Solid and Stranded	1.50	0.47
00-9176-001-863-X06	24AWG Solid and Stranded	1.50	0.37
00-9176-001-873-X06	26AWG Solid and Stranded	1.50	0.28
00-9176-001-884-X06	28AWG Solid and Stranded	0.90	0.20

#### SUGGESTED PCB LAYOUT



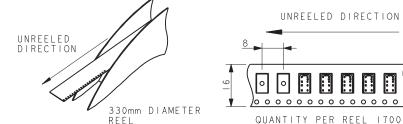




#### NOTES:

- 1. 2 WAY CONNECTOR FOR IDC WIRE TO BOARD CONNECTOR.
- 2. CONTACT/CAP TO MATCH 22AWG TO 26AWG STRANDED AND SOLID WIRE, MAXIMUM INSULATOR 1.40 DIAMETER. ALSO 28AWG WIRES OF MAXIMUM INSULATION 0.80MM DIAMETER.
- 3. FLAT FACE ON TOP OF CAP TO AID PICK AND PLACE ASSEMBLY.
- 4. FOR FULL PRODUCT SPECIFICATION REFER TO AVX SPEC 201-01-215.
- 5. ASSEMBLY PROCEDURE, REFER TO APPLICATION NOTES 201-01-216.
- 6. GENERAL TOLERANCE ±0.20 UNLESS STATED.
  - 7. PACKED IN TAPE AND REEL, QUANTITY PER REEL 1700.
  - 8. CONNECTOR OUTLINE.
  - 9. CONTACT MATERIAL: TIN PLATED COPPER ALLOY.
  - 10. INSULATOR MATERIAL: HIGH TEMPERATURE NYLON, GLASS FILLED. UL94 V-0, COLOR REFER TO PAGE 54.
  - 11. PRODUCT CODES FOR 22AWG TO 26AWG UL REFERENCE E90723 (US AND CANDADA). 28AWG HAS NOT YET GAINED APPROVAL.

#### **PACKING DETAILS**

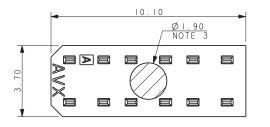


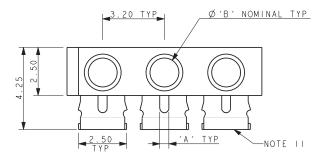


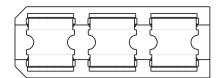


#### 00-9176-001-8X3-X06

3 WAY

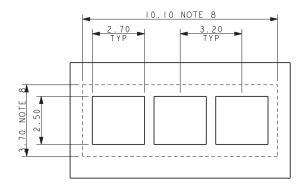


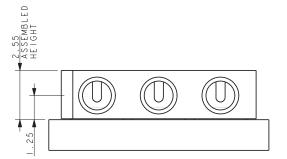


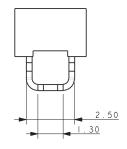


PART NUMBER See page 54	WIRE GAUGE	в	Α
00-9176-001-853-X06	22AWG Solid and Stranded	1.50	0.47
00-9176-001-863-X06	24AWG Solid and Stranded	1.50	0.37
00-9176-001-873-X06	26AWG Solid and Stranded	1.50	0.28
00-9176-001-884-X06	28AWG Solid and Stranded	0.90	0.20

#### SUGGESTED PCB LAYOUT



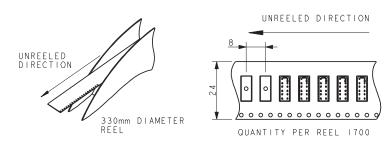




#### NOTES:

- 1. 3 WAY CONNECTOR FOR IDC WIRE TO BOARD CONNECTOR.
- CONTACT/CAP TO MATCH 22AWG TO 26AWG STRANDED AND SOLID WIRE, MAXIMUM INSULATOR 1.40 DIAMETER. ALSO 28AWG WIRES OF MAXIMUM INSULATION 0.80MM DIAMETER.
- 3. FLAT FACE ON TOP OF CAP TO AID PICK AND PLACE ASSEMBLY.
- 4. FOR FULL PRODUCT SPECIFICATION REFER TO AVX SPEC 201-01-215.
- 5. ASSEMBLY PROCEDURE, REFER TO APPLICATION NOTES 201-01-216.
- 6. GENERAL TOLERANCE  $\pm 0.20$  UNLESS STATED.
- 7. PACKED IN TAPE AND REEL, QUANTITY PER REEL 1700.
- 8. CONNECTOR OUTLINE.
- 9. CONTACT MATERIAL: TIN PLATED COPPER ALLOY.
  - 10. INSULATOR MATERIAL: HIGH TEMPERATURE NYLON, GLASS FILLED. UL94 V-0, COLOR REFER TO PAGE 54.
  - 11. PRODUCT CODES FOR 22AWG TO 26AWG UL REFERENCE E90723 (US AND CANDADA). 28AWG HAS NOT YET GAINED APPROVAL.

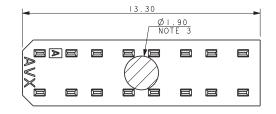
#### **PACKING DETAILS**

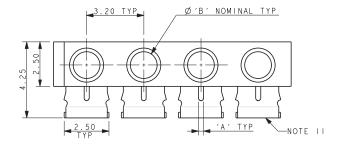


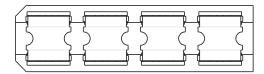


#### 00-9176-001-8X3-X06

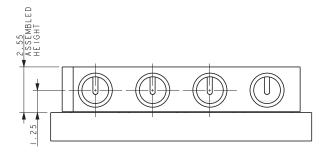
**4 WAY** 

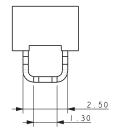






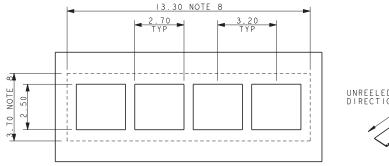
PART NUMBER See page 54	WIRE GAUGE	в	Α
00-9176-001-853-X06	22AWG Solid and Stranded	1.50	0.47
00-9176-001-863-X06	24AWG Solid and Stranded	1.50	0.37
00-9176-001-873-X06	26AWG Solid and Stranded	1.50	0.28
00-9176-001-884-X06	28AWG Solid and Stranded	0.90	0.20





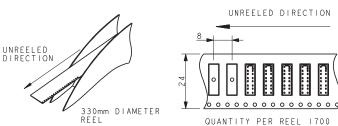
NOTES:

- 1. 4 WAY CONNECTOR FOR IDC WIRE TO BOARD CONNECTOR.
- 2. CONTACT/CAP TO MATCH 22AWG TO 26AWG STRANDED AND SOLID WIRE, MAXIMUM INSULATOR 1.40 DIAMETER. ALSO 28AWG WIRES OF MAXIMUM INSULATION 0.80MM DIAMETER.
- 3. FLAT FACE ON TOP OF CAP TO AID PICK AND PLACE ASSEMBLY.
- 4. FOR FULL PRODUCT SPECIFICATION REFER TO AVX SPEC 201-01-215.
- 5. ASSEMBLY PROCEDURE, REFER TO APPLICATION NOTES 201-01-216.
- 6. GENERAL TOLERANCE ±0.20 UNLESS STATED.
- 7. PACKED IN TAPE AND REEL, QUANTITY PER REEL 1700.
- 8. CONNECTOR OUTLINE.
- 9. CONTACT MATERIAL: TIN PLATED COPPER ALLOY.
- 10. INSULATOR MATERIAL: HIGH TEMPERATURE NYLON, GLASS FILLED. UL94 V-0, COLOR REFER TO PAGE 54.
- 11. PRODUCT CODES FOR 22AWG TO 26AWG UL REFERENCE E90723 (US AND CANDADA). 28AWG HAS NOT YET GAINED APPROVAL.



SUGGESTED PCB LAYOUT


### **PACKING DETAILS**







#### **CONNECTOR DETAILS**



00-9176-00X-8X3-X06

### **Mouser Electronics**

Authorized Distributor

Click to View Pricing, Inventory, Delivery & Lifecycle Information:

### AVX:

 009176002853906
 009176004863906
 009176003853906
 009176004853906
 009176003873906

 009176004873906
 009176001853906
 009176003863906
 009176002863906
 009176001863906
 009176001873906

 009176002873906
 009176004884906
 009176003884906
 009176002884906
 009176001884906