SIEMENS

Data sheet 3RV2811-4AD10



Circuit breaker size S00 for transformer protection with approval circuit breaker UL 489, CSA C22.2 No.5-02 A-release 15 A N-release 286 A screw terminal Standard switching capacity

product brand name	SIRIUS			
product designation	Circuit breaker			
design of the product	For transformer protection according to UL 489/CSA C22.2 No.5			
product type designation	3RV2			
General technical data				
size of the circuit-breaker	S00			
product extension auxiliary switch	Yes			
power loss [W] for rated value of the current				
 at AC in hot operating state 	9.25 W			
 at AC in hot operating state per pole 	3.1 W			
insulation voltage with degree of pollution 3 at AC rated value	690 V			
surge voltage resistance rated value	6 kV			
shock resistance according to IEC 60068-2-27	25 g / 11 ms (rectangular impulse and sine pulse)			
mechanical service life (operating cycles)				
 of the main contacts typical 	100 000			
 of auxiliary contacts typical 	100 000			
electrical endurance (operating cycles) typical	100 000			
reference code according to IEC 81346-2	Q			
Substance Prohibitance (Date)	10/01/2009			
Ambient conditions				
installation altitude at height above sea level maximum	2 000 m			
ambient temperature				
 during operation 	-20 +60 °C			
during storage	-50 +80 °C			
during transport	-50 +80 °C			
relative humidity during operation	10 95 %			
Main circuit				
number of poles for main current circuit	3			
operating voltage				
rated value	20 690 V			
 at AC-3 rated value maximum 	690 V			
at AC-3e rated value maximum	690 V			
operating frequency rated value	50 60 Hz			
operational current rated value	15 A			
operational current				
 at AC-3 at 400 V rated value 	16 A			
• at AC-3e at 400 V rated value	16 A			
operating power				
• at AC-3				
— at 230 V rated value	4 kW			

— at 400 V rated value	7.5 kW		
— at 500 V rated value	7.5 kW		
— at 690 V rated value	11 kW		
• at AC-3e			
— at 230 V rated value	4 kW		
— at 400 V rated value	7.5 kW		
— at 500 V rated value	7.5 kW		
— at 690 V rated value	11 kW		
operating frequency	TTRVV		
at AC-3 maximum	15 1/h		
at AC-3e maximum	15 1/h		
Protective and monitoring functions			
product function			
 ground fault detection 	No		
phase failure detection	No		
design of the overload release	thermal		
maximum short-circuit current breaking capacity (Icu)			
• at AC at 240 V rated value	100 kA		
 at AC at 400 V rated value 	55 kA		
 at AC at 500 V rated value 	10 kA		
• at AC at 690 V rated value	4 kA		
• at 480 AC Y/277 V according to UL 489 rated value	65 kA		
operating short-circuit current breaking capacity (Ics) at AC			
• at 240 V rated value	100 kA		
at 400 V rated value	30 kA		
at 500 V rated value at 500 V rated value	5 kA		
at 690 V rated value	2 kA		
response value current of instantaneous short-circuit trip unit	286 A		
Short-circuit protection	200 A		
	V		
product function short circuit protection	Yes		
design of the short-circuit trip	magnetic		
design of the fuse link for IT network for short-circuit protection of the main circuit			
● at 240 V	gG 80 A		
● at 400 V	gG 63 A		
● at 500 V	gG 50 A		
● at 690 V	gG 40 A		
Installation/ mounting/ dimensions			
mounting position	any		
fastening method	screw and snap-on mounting onto 35 mm DIN rail according to DIN EN 60715		
height	144 mm		
width	45 mm		
depth	97 mm		
required spacing			
• for grounded parts at 400 V			
— downwards	30 mm		
— upwards	30 mm		
·	30 mm		
— at the side	30 Hilli		
• for live parts at 400 V	20		
— downwards	30 mm		
— upwards	30 mm		
— at the side	30 mm		
 for grounded parts at 500 V 			
— downwards	30 mm		
— upwards	30 mm		
— at the side	30 mm		
• for live parts at 500 V			
— downwards			
— downwards	30 mm		
— upwards	30 mm 30 mm		
— upwards	30 mm		

— downwards	70 mm	
— upwards	70 mm	
— backwards	0 mm	
— at the side	30 mm	
— forwards	0 mm	
 for live parts at 690 V 		
— downwards	70 mm	
— upwards	70 mm	
— backwards	0 mm	
— at the side	30 mm	
— forwards	0 mm	
Connections/ Terminals		
type of electrical connection		
• for main current circuit	screw-type terminals	
arrangement of electrical connectors for main current circuit	Top and bottom	
type of connectable conductor cross-sections		
• for main contacts		
— solid or stranded	1 10 mm², max. 2x 10 mm²	
 finely stranded with core end processing 	1 16 mm², max. 6 + 16 mm²	
 for AWG cables for main contacts 	2x (14 10)	
tightening torque		
 for main contacts with screw-type terminals 	2.5 3 N·m	
design of screwdriver shaft	Diameter 5 to 6 mm	
size of the screwdriver tip	Pozidriv size 2	
design of the thread of the connection screw		
• for main contacts	M4	
Safety related data		
B10 value		
 with high demand rate according to SN 31920 	5 000	
proportion of dangerous failures		
 with low demand rate according to SN 31920 	50 %	
 with high demand rate according to SN 31920 	50 %	
failure rate [FIT]		
 with low demand rate according to SN 31920 	50 FIT	
T1 value for proof test interval or service life according to IEC 61508	10 a	
protection class IP on the front according to IEC 60529	IP20	
touch protection on the front according to IEC 60529	finger-safe, for vertical contact from the front	
display version for switching status	Handle	
Certificates/ approvals		
General Product Approval		Declaration of Conformity



Confirmation



<u>KC</u>





Declaration of Conformity

Test Certificates

Marine / Shipping

other

Special Test Certificate

Type Test Certificates/Test Report



Confirmation

other

Railway



Further information

Siemens has decided to exit the Russian market (see here).

https://press.siemens.com/global/en/pressrelease/siemens-wind-down-russian-business

Siemens is working on the renewal of the current EAC certificates.

Please contact your local Siemens office on the status of validity of the EAC certification if you intend to import or offer to supply these products to an EAC relevant market (other than the sanctioned EAEU member states Russia or Belarus).

Information on the packaging

https://support.industry.siemens.com/cs/ww/en/view/109813875

Information- and Downloadcenter (Catalogs, Brochures,...)

https://www.siemens.com/ic10

Industry Mall (Online ordering system)

https://mall.industry.siemens.com/mall/en/en/Catalog/product?mlfb=3RV2811-4AD10

Cax online generator

http://support.automation.siemens.com/WW/CAXorder/default.aspx?lang=en&mlfb=3RV2811-4AD10

Service&Support (Manuals, Certificates, Characteristics, FAQs,...)

https://support.industry.siemens.com/cs/ww/en/ps/3RV2811-4AD10

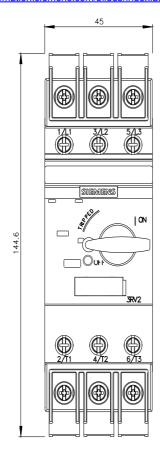
Image database (product images, 2D dimension drawings, 3D models, device circuit diagrams, EPLAN macros, ...)

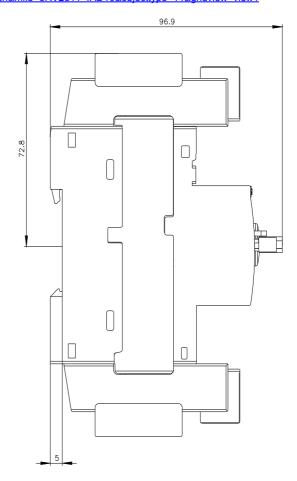
http://www.automation.siemens.com/bilddb/cax_de.aspx?mlfb=3RV2811-4AD10&lang=en

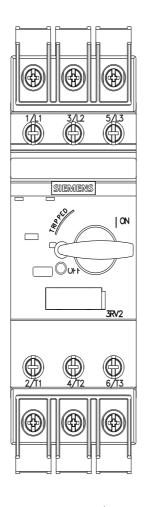
Characteristic: Tripping characteristics, I2t, Let-through current

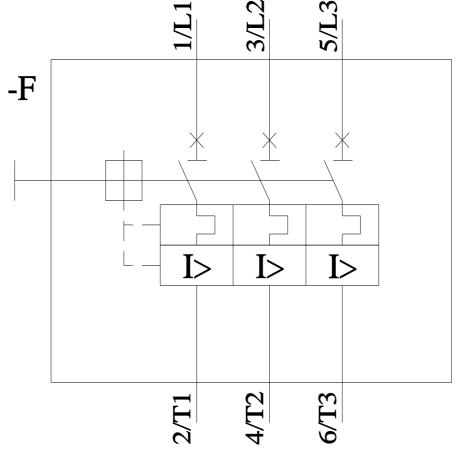
https://support.industry.siemens.com/cs/ww/en/ps/3RV2811-4AD10/char

Further characteristics (e.g. electrical endurance, switching frequency)
http://www.automation.siemens.com/bilddb/index.aspx?view=Search&mlfb=3RV2811-4AD10&objecttype=14&gridview=view1









last modified: 5/1/2023 🖸