

Male connector; with straight solder pins; 3-pole; Pin spacing 7.5 mm / 0.295 in; 100% protected against mismating; without preceding ground contact; with closed end; Vertical PCB mounting



Item No.: 721-233/001-000

Male connector; with straight solder pins; 3-pole; Pin spacing 7.5 mm / 0.295 in; 100% protected against mismating; without preceding ground contact; with closed end; Vertical PCB mounting

Marking

RoHS ✓ Compliant

Business data		
Supplier	WAGO	
Item no.	721-233/001-000	
GTIN / EAN	4044918869195	
Content	1	
Order amount	200	
Customer item number		

Notes

Item description: Version with press-in pins provides solder-free connection to PCB100% protected against mismating Coding option availableSafety information 1: The MULTI CONNECTION SYSTEM (MCS) is designed without breaking capacity for compliance with DIN EN 61984. When used as intended, MCS Connectors shall not be connected/disconnected when live or under load. The circuit design should ensure header pins, which can be touched, are not live when unmated.


Technical data


Miscellaneous

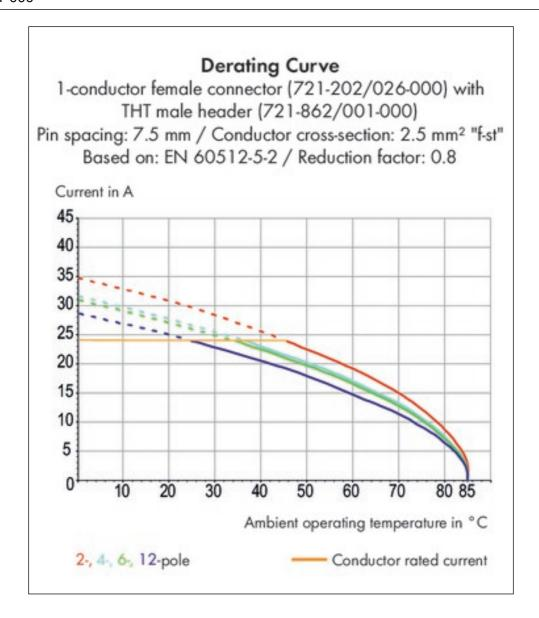
Technical data		
Other versions (or variants) can be requested from	Other pole numbers	
WAGO Sale		
Packaging type	BOX	
Ratings per	IEC/EN 60664-1	
Rated voltage (III / 3) [V]	500 [V]	
Rated impulse voltage (III / 3) [kV]	6 [kV]	
Rated voltage (III/2) [V]	630 [V]	
Rated impulse voltage (III / 2) [kV]	6 [kV]	
Rated voltage (II / 2) [V]	1000 [V]	
Rated impulse voltage (II / 2) [kV]	6 [kV]	
Rated current [A]	12 [A]	
Legend (ratings)	(III / 2) Overvoltage category III / Pollution degree 2	
Approvals per	UL 1059	
Rated voltage UL (Use Group B) [V]	300 [V]	
Rated current UL (Use Group B) [A]	15 [A]	
Rated voltage UL (Use Group D) [V]	300 [V]	
Rated current UL (Use Group D) [A]	10 [A]	
Rated voltage CSA (Use Group B) [V]	300 [V]	
Rated current CSA (Use Group B) [A]	15 [A]	
Rated voltage CSA (Use Group D) [V]	300 [V]	
Rated current CSA (Use Group D) [A]	10 [A]	
No. of poles	3	
Number of levels	1	
Pin spacing	7.5 mm (0.295 in)	
Width	23 mm / 0.906 Inch	
Height	17 mm / 0.669 Inch	
Height from the surface	12 mm / 0.472 Inch	
Depth	11.4 mm / 0.449 Inch	
Solder pin length [mm]	5 [mm]	
Solder pin dimensions	1 x 1 mm	
Drilled hole diameter (tolerance) [mm]	1.4(+ 0.1) [mm]	
Contact type (pluggable connector)	Male connector/plug	
Connector connection type	for PCBs	

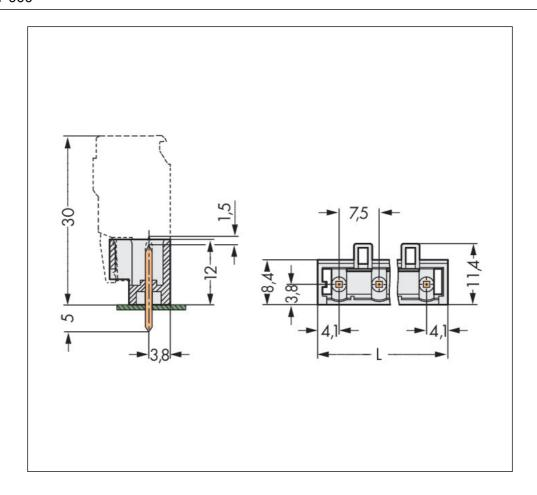
Technical data		
Mismating protection	ja	
Mating direction to the PCB [°]	90 [°]	
PCB contact	THT	
Solder pin arrangement	over the entire male connector, in line	
Number of solder pins per potential	1	
Color	light gray	
Material group	I	
Insulating material	Polyamide 66 (PA 66)	
Flammability class per UL94	VO	
Contact material	Electrolytic copper (Ecu)	
Contact plating	tin-plated	
Fire load [MJ]	0.027 [MJ]	
Weight [g]	1.371 [g]	
Limit temperature range	-60 100 °C	
Pin spacing up to [in]	0.3 [in]	
Pin spacing from [in]	0.295 [in]	
Pin spacing from [mm]	7.5 [mm]	
Contact type	Male connector/plug; for PCBs	
Product Family	MCS MIDI	
Main product function	Male connector/plug	
Product type	Pluggable PCB connectors	


Images & drawings











Address

WAGO Kontakttechnik GmbH & Co. KG

Hansastr. 27 32423 Minden

Telefon: 0571/887-0 Fax: 0571/887-169 http://www.wago.com

© WAGO Kontakttechnik GmbH & Co. KG

Technische Änderungen und Irrtümer vorbehalten.