Linear and Rotary Position

Position sensors respond to the movement or location of a target, such as a molding press slide or a pulley shaft, by producing either a digital or an analogue output correlated to its location. Honeywell position sensors include digital and analogue Hall-effect position sensors, magnetoresistive digital sensors and potentiometric rotary and linear sensors. Sensors are directly compatible with other electronic circuits for application flexibility.

With the combined capabilities of three well-known brand names - Data Instruments, Clarostat, Electro and New England Instruments - Honeywell the group continuously strives to remain at the forefront of position sensing technology. In this catalogue we present our range of Linear and Rotary Position transducers and Torque Watch gauges, all suitable for use in industrial environments.



Linear and Rotary Position Transducers

Honeywell Sensing and Control manufactures a variety of potentiometric position sensors. The sensors use a tried and true potentiometric technology originally developed for military applications and more recently applied to industrial markets. MystR® conductive plastic potentiometric sensors are long-life units designed for rugged industrial applications. The proprietary MystR® conductive plastic has an extensive temperature range, infinite resolution and provides absolute position measurement on power-up. Intermediate signal conditioning is not required for normal ratio-metric position sensing. Very small stroke units (5 mm [0.2 in]) and units required to withstand exposure to harsh chemicals or work immersed in many different oils are available. If there is heavy hose down or spray from oil or water, a water resistant or waterproof potentiometer such as the AQ series should be used.

Linear products have CE approval, Intrinsically Safe For Class I, II, III, Division 1, Groups A, B, C, D, E, F, G With Entity. Vmax: 30 Vdc, Imax: 100 mA, Ci: 0.0 micro F, Li: 0.0 mH, T4A @ 105 °C Ambient.

Mechanical life: Approvals: Housing: Element: Shaft: Wiper current:

Resolution:

1 billion dither operations CE, NEMA 4 - water resistant Anodized aluminium MystR® conductive plastic film Stainless steel < 1 uA Infinite

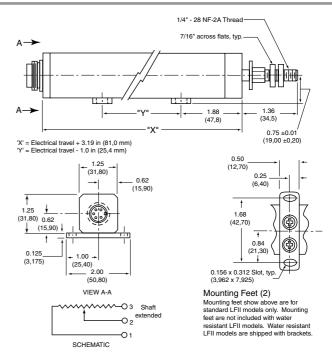
LFII Series Longfellow II linear position transducer



The new Longfellow II incorporates design innovations to increase transducer life and provide greater resistance to vibration, while providing a smooth high-quality signal for demanding factory control applications. It has a solid stainless steel shaft, longer front-end bearings, a vibration-free damped element, a spring-loaded ball joint and a high precision precious metal wiper. Carrier guides are extruded the full length of the housing to ensure smooth operation even under severe side load conditions.

The newly designed internal components provide improvements based on worldwide testing and field experience.

Operating temperature: Supply voltage (max.): Linearity: Starting force (max.):	-65 °C to 105 °C (-85 °F to 221 °F) 30 Vdc ± 0.1 %
Standard Water resistant	0,45 kg (1.0 lb) 2,27 kg (5.0 lb)
Backlash (max.):	0,025 mm (0.001 in)
Total Resistance: Shaft Ø:	5000 Ohm 1/4 in
Termination: Housing length:	Connector, Binder Series 681 = Electrical travel + 3.19 in (81,02 mm)
Mechanical travel:	= Electrical travel + 3.19 iii (61,02 iiiii) = Electrical travel + 0.09 in (2,29 mm)



OPTIONS

Standard

Mating connector, 3718401, sold separately

ELECTRICAL TRAVEL (IN (MM))	REFERENCE	
6.0 (152,4)	LF2S06N5KB6A	
9.0 (228,6)	LF2S09N5KB6A	
12.0 (304,8)	LF2S12N5KB6A	
14.0 (355,6)	LF2S14N5KB6A	
18.0 (457,2)	LF2S18N5KB6A	
24.0 (609,6)	LF2S24N5KB6A	
30.0 (762,0)	LF2S30N5KB6A	
36.0 (914,4)	LF2S36N5KB6A	
48.0 (1219,2)	LF2S48N5KB6A	

Water resistant

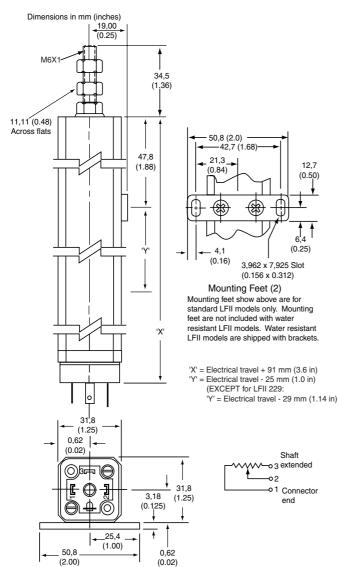
Mating connector, E02903021, sold separately

ELECTRICAL TRAVEL (IN (MM))	REFERENCE
6.0 (152,4)	LF2W06N5KB6A
9.0 (228,6)	LF2W09N5KB6A
12.0 (304,8)	LF2W12N5KB6A
14.0 (355,6)	LF2W14N5KB6A
18.0 (457,2)	LF2W18N5KB6A
24.0 (609,6)	LF2W24N5KB6A
30.0 (762,0)	LF2W30N5KB6A
36.0 (914,4)	LF2W36N5KB6A
48.0 (1219,2)	LF2W48N5KB6A

-65 °C to 105 °C (-85 °F to 221 °F)

LFII Metric Series Longfellow II linear position transducer





-	
Supply voltage (max.):	30 Vdc
Linearity:	± 0.1 %
Starting force (max.):	
Standard	0,45 kg (1.0 lb)
Water resistant	2,27 kg (5.0 lb)
Backlash (max.):	0,025 mm (0.001 in)
Total Resistance:	5000 Ohm
Shaft Ø:	1/4 in
Termination:	Connector
	A = Binder Series 681
	G = DIN 43650

Housing length: = Electrical travel + 91,0 mm (3.6 in) **Mechanical travel:** = Electrical travel + 2,2 mm (0.09 in)

OPTIONS

Standard - Binder

Operating temperature:

Mating connector, 3718401, sold separately

ELECTRICAL TRAVEL (MM (IN))	REFERENCE	
152,4 (6.0)	LF2S0152M5KB8A	
228,6 (9.0)	LF2S0229M5KB8A	
304,8 (12.0)	LF2S0305M5KB8A	
355,6 (14.0)	LF2S0355M5KB8A	
457,2 (18.0)	LF2S0457M5KB8A	
609,6 (24.0)	LF2S0610M5KB8A	
762,0 (30.0)	LF2S0762M5KB8A	
914,4 (36.0)	LF2S0914M5KB8A	
1219,2 (48.0)	LF2S1219M5KB8A	

Standard - DIN 43650

Mating connector included

ELECTRICAL TRAVEL (MM (IN))	REFERENCE	
152,4 (6.0)	LF2S0152M5KB8G	
228,6 (9.0)	LF2S0229M5KB8G	
304,8 (12.0)	LF2S0305M5KB8G	
355,6 (14.0)	LF2S0355M5KB8G	
457,2 (18.0)	LF2S0457M5KB8G	
609,6 (24.0)	LF2S0610M5KB8G	
762,0 (30.0)	LF2S0762M5KB8G	
914,4 (36.0)	LF2S0914M5KB8G	
1219,2 (48.0)	LF2S1219M5KB8G	

Water resistant - Binder

Mating connector, E02903021, sold separately

ELECTRICAL TRAVEL (MM (IN))	REFERENCE	
152,4 (6.0)	LF2W0152M5KB8A	
228,6 (9.0)	LF2W0229M5KB8A	
304,8 (12.0)	LF2W0305M5KB8A	
355,6 (14.0)	LF2W0355M5KB8A	
457,2 (18.0)	LF2W0457M5KB8A	
609,6 (24.0)	LF2W0610M5KB8A	
762,0 (30.0)	LF2W0762M5KB8A	
914,4 (36.0)	LF2W0914M5KB8A	
1219,2 (48.0)	LF2W1219M5KB8A	

Water resistant - DIN 43650

Mating connector included

ELECTRICAL TRAVEL (MM (IN))	REFERENCE	
152,4 (6.0)	LF2W0152M5KB8G	
228,6 (9.0)	LF2W0229M5KB8G	
304,8 (12.0)	LF2W0305M5KB8G	
355,6 (14.0)	LF2W0355M5KB8G	
457,2 (18.0)	LF2W0457M5KB8G	
609,6 (24.0)	LF2W0610M5KB8G	
762,0 (30.0)	LF2W0762M5KB8G	
914,4 (36.0)	LF2W0914M5KB8G	
1219,2 (48.0)	LF2W1219M5KB8G	

DR Series Durastar rodless linear position transducer



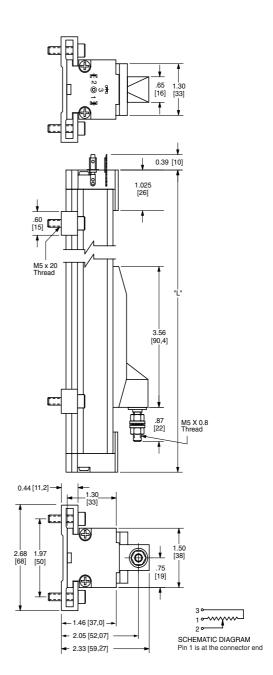
The DuraStar rodless linear position transducer is the longest lasting factoryrugged potentiometer. It allows large misalignment of shaft and housing, while providing whisper-quiet operation and smooth, clean signal output. MystR® provides the DuraStar excellent durability, especially in dither operation which is so often the determining factor in a potentiometer's life. It is an excellent replacement unit to reduce maintenance operations.

The rodless side-sealed DuraStar can also be used to replace a rodded potentiometer in contaminated applications to improve performance while providing long life.

Operating temperature: -65 °C to 105 °C (-85 °F to 221 °F) Supply voltage (max.): Linearity: ± 0.1 % Starting force (max.): 0,45 kg (1.0 lb) Backlash (max.): 0,025 mm (0.001 in) Shaft: M5x0.8 metric thread Termination: Connector, DIN 43560 Mechanical travel: = Electrical travel + 5,0 mm (0.2 in)

Mating connector included

ELECTRICAL TRAVEL	TOTAL RESISTANCE	HOUSING LENGTH	REFERENCE
(MM (IN))	(OHM)	(MM (IN))	
101,6 (4.0)	2000	250,0 (9.84)	DR04N02KB7G
127,0 (5.0)	2000	280,0 (11.02)	DR05N02KB7G
152,4 (6.0)	5000	300,0 (11.81)	DR06N05KB7G
203,2 (8.0)	5000	352,0 (13.86)	DR08N05KB7G
228,6 (9.0)	5000	375,9 (14.80)	DR09N05KB7G
304,8 (12.0)	5000	452,1 (17.80)	DR12N05KB7G
355,6 (14.0)	5000	514,1 (20.24)	DR14N05KB7G
406,4 (16.0)	5000	553,9 (21.8)	DR16N05KB7G
457,2 (19.0)	5000	605,0 (23.8)	DR18N05KB7G
508,0 (20.0)	5000	656,0 (25.83)	DR20N05KB7G
609,6 (24.0)	10000	757,9 (29.84)	DR24N10KB7G
762,0 (30.0)	10000	910,0 (35.83)	DR30N10KB7G
914,4 (36.0)	10000	1062,5 (41.83)	DR36N10KB7G
1016,0 (40.0)	10000	1164,0 (45.83)	DR40N10KB7G
1270,0 (50.0)	10000	1418,0 (55.83)	DR50N10KB7G

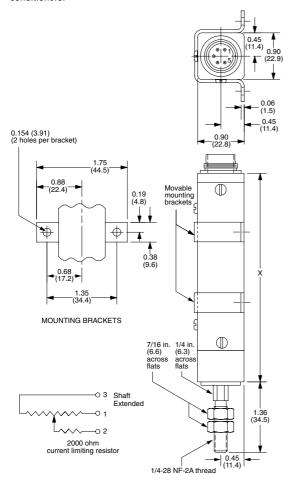


SLF Series Short Longfellow linear position transducer



The Short Longfellow is frequently used for measuring linear position or displacement up to 6 inches (152,4 mm) on a wide variety of manufacturing and process equipment. The mechanical design of the unit's front bearing, anodized extruded aluminum housing, stainless steel shaft and precious metal wipers are suitable for a factory's harsh environment.

Based on the proprietary MystR® conductive plastic film, it provides a high resolution, absolute position measurement without external signal conditioners.



Operating temperature: -65 °C to 105 °C (-85 °F to 221 °F) Supply voltage (max.): Starting force (max.): 0,45 kg (1.0 lb) Standard Water resistant 2,27 kg (5.0 lb) Backlash (max.): 0,025 mm (0.001 in) Shaft Ø: Connector, Binder Series 681 Termination: **Housing length:** = Electrical travel + 3.05 in (77,5 mm) Mechanical travel: = Electrical travel + 0.2 in (5,1 mm)

	Electrical Travel (in (mm))	Total Resistance (Ohm)
SLF01 or SLW01	1.0 (25,4)	1500
SLF02 or SLW02	2.0 (50,8)	3000
SLF03 or SLW03	3.0 (76,2)	4500
SLF04 or SLW04	4.0 (101,6)	6000
SLF06 or SLW06	6.0 (152,4)	9000

OPTIONS

Standard

Mating connector, 3718401, sold separately

± 0.1 % Linearity

ELECTRICAL TRAVEL	REFERENCE	
1.0 (25,4)	SLF01N1500B6A	
2.0 (50,8)	SLF02N3000B6A	
3.0 (76,2)	SLF03N4500B6A	
4.0 (101,6)	SLF04N6000B6A	
6.0 (152,4)	SLF06N9000B6A	

± 1.0 % Linearity

ELECTRICAL TRAVEL 1.0 (25,4) 2.0 (50,8) 3.0 (76,2) 4.0 (101.6)	REFERENCE SLF01N1500F6A SLF02N3000F6A SLF03N4500F6A SLF04N6000F6A	
4.0 (101,6)	SLF04N6000F6A	
6.0 (152,4)	SLF06N9000F6A	

Water resistant

Mating connector, E02903021, sold separately

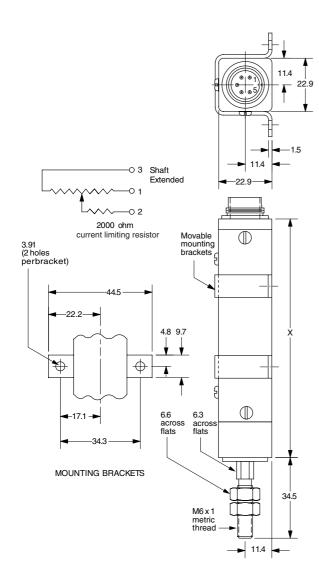
± 0.1 % Linearity

ELECTRICAL TRAVEL	REFERENCE
1.0 (25,4)	SLW01N1500B6A
2.0 (50,8)	SLW02N3000B6A
3.0 (76,2)	SLW03N4500B6A
4.0 (101,6)	SLW04N6000B6A
6.0 (152,4)	SLW06N9000B6A

ELECTRICAL TRAVEL	REFERENCE
1.0 (25,4)	SLW01N1500F6A
2.0 (50,8)	SLW02N3000F6A
3.0 (76,2)	SLW03N4500F6A
4.0 (101,6)	SLW04N6000F6A
6.0 (152,4)	SLW06N9000F6A

SLF Metric Series Short Longfellow linear position transducer





Operating temperature:	-65 °C to 105 °C (-85 °F to 221 °F)
Supply voltage (max.):	40 Vdc
Starting force (max.):	
Standard	0,45 kg (1.0 lb)
Water resistant	2,27 kg (5.0 lb)
Backlash (max.):	0,025 mm (0.001 in)
Shaft Ø:	M6x1 metric thread
Termination:	Connector, Binder Series 681
Housing length:	= Electrical travel + 77,5 mm (3.05 in)
Mechanical travel:	= Electrical travel + 5.1 mm (0.2 in)

	Electrical Travel (in (mm))	Total Resistance (Ohm)
SLF025R4 or SLW025R4	25,4 (1.0)	1500
SLF050R8 or SLW050R8	50,8 (2.0)	3000
SLF076R2 or SLW076R2	76,2 (3.0)	4500
SLF101R6 or SLW101R6	101,6 (4.0)	6000
SLF152R4 or SLW152R4	152,4 (6.0)	9000

OPTIONS

Standard

Mating connector, 3718401, sold separately

± 0.1 % Linearity

ELECTRICAL TRAVEL	REFERENCE
25,4 (1.0)	SLF025R4M1500B8A
50,8 (2.0)	SLF050R8M3000B8A
76,2 (3.0)	SLF076R2M4500B8A
101,6 (4.0)	SLF101R6M6000B8A
152,4 (6.0)	SLF152R4M9000B8A

± 1.0 % Linearity

ELECTRICAL TRAVEL	REFERENCE	
25,4 (1.0)	SLF025R4M1500F8A	
50,8 (2.0)	SLF050R8M3000F8A	
76,2 (3.0)	SLF076R2M4500F8A	
101,6 (4.0)	SLF101R6M6000F8A	
152,4 (6.0)	SLF152R4M9000F8A	

Water resistant

Mating connector, E02903021, sold separately

± 0.1 % Linearity

ELECTRICAL TRAVEL	REFERENCE
25,4 (1.0)	SLW025R4M1500B8A
50,8 (2.0)	SLW050R8M3000B8A
76,2 (3.0)	SLW076R2M4500B8A
101,6 (4.0)	SLW101R6M6000B8A
152,4 (6.0)	SLW152R4M9000B8A

-	-	
ELECTRICAL TRAVEL	REFERENCE	
25,4 (1.0)	SLW025R4M1500F8A	
50,8 (2.0)	SLW050R8M3000F8A	
76,2 (3.0)	SLW076R2M4500F8A	
101,6 (4.0)	SLW101R6M6000F8A	
152,4 (6.0)	SLW152R4M9000F8A	

LT Series Linear position transducer, 1/2 in diameter



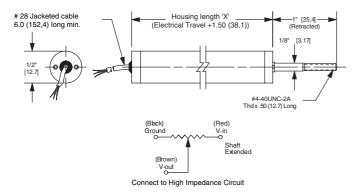
The LT Series are $\frac{1}{2}$ inch diameter, linear position transducers rugged enough to withstand the hostile environment of the factory. The LT can be provided with shaft seals for spray or hose down environments.

Operating temperature: -40 °C to 80 °C (-40 °F to 176 °F)
Supply voltage (max.): 30 Vdc
Starting force (max.):
Standard 28,35 g (1.0 oz)
Water resistant 340,19 g (12.0 oz)
Backlash (max.): 0,00508 mm (0.0002 in)
Shaft Ø: 1/8 in
Termination: Cable

Housing length: = Electrical travel + 1.50 in (38,10 mm)

Mechanical travel: = Electrical travel + 0.05 in (1,27 mm)

	Electrical Travel (in (mm))	Total Resistance (Ohm)
LTS01 or LTW01	1.0 (25,4)	1000
	,	
LTS02 or LTW02	2.0 (50,8)	2000
LTS03 or LTW03	3.0 (76,2)	3000
LTS04 or LTW04	4.0 (101,6)	4000
LTS05 or LTW05	5.0 (127,0)	5000
LTS06 or LTW06	6.0 (152,4)	6000
LTS07 or LTW07	7.0 (177,8)	7000
LTS08 or LTW08	8.0 (203,2)	8000
LTS09 or LTW09	9.0 (228,6)	9000
LTS10 or LTW10	10.0 (254,0)	10000



OPTIONS

Standard

± 0.1 % Linearity

ELECTRICAL TRAVEL	REFERENCE
1.0 (25,4)	LTS01N01KB5C
2.0 (50,8)	LTS02N02KB5C
3.0 (76,2)	LTS03N03KB5C
4.0 (101,6)	LTS04N04KB5C
5.0 (127,0)	LTS05N05KB5C
6.0 (152,4)	LTS06N06KB5C
7.0 (177,8)	LTS07N07KB5C
8.0 (203,2)	LTS08N08KB5C
9.0 (228,6)	LTS09N09KB5C
10.0 (254,0)	LTS10N10KB5C

± 1.0 % Linearity

ELECTRICAL TRAVEL	REFERENCE
1.0 (25,4)	LTS01N01KF5C
2.0 (50,8)	LTS02N02KF5C
3.0 (76,2)	LTS03N03KF5C
4.0 (101,6)	LTS04N04KF5C
5.0 (127,0)	LTS05N05KF5C
6.0 (152,4)	LTS06N06KF5C
7.0 (177,8)	LTS07N07KF5C
8.0 (203,2)	LTS08N08KF5C
9.0 (228,6)	LTS09N09KF5C
10.0 (254,0)	LTS10N10KF5C

Water resistant

± 0.1 % Linearity

ELECTRICAL TRAVEL	REFERENCE
1.0 (25,4)	LTW01N01KB5C
2.0 (50,8)	LTW02N02KB5C
3.0 (76,2)	LTW03N03KB5C
4.0 (101,6)	LTW04N04KB5C
5.0 (127,0)	LTW05N05KB5C
6.0 (152,4)	LTW06N06KB5C
7.0 (177,8)	LTW07N07KB5C
8.0 (203,2)	LTW08N08KB5C
9.0 (228,6)	LTW09N09KB5C
10.0 (254,0)	LTW10N10KB5C

ELECTRICAL TRAVEL	REFERENCE	
1.0 (25,4)	LTW01N01KF5C	
2.0 (50,8)	LTW02N02KF5C	
3.0 (76,2)	LTW03N03KF5C	
4.0 (101,6)	LTW04N04KF5C	
5.0 (127,0)	LTW05N05KF5C	
6.0 (152,4)	LTW06N06KF5C	
7.0 (177,8)	LTW07N07KF5C	
8.0 (203,2)	LTW08N08KF5C	
9.0 (228,6)	LTW09N09KF5C	
10.0 (254.0)	LTW10N10KF5C	

MLT Series Linear position transducer, 3/8 in Diameter



The MLT Series is 3/8 in diameter linear position transducer that is rugged enough to withstand hostile factory environments. Using a proprietary dual wiper, internal ball joint and the MystR® conductive plastic film the MLT provides a usable output at high vibration levels over long periods of time. MLT transducers use precious metal wipers to further enhance reliability.

The MLT's 3/8 inch diameter is among the smallest available and can used to replace LVDT's in many applications.

Operating temperature:

Supply voltage (max.):

Starting force (max.):

Backlash (max.):

Shaft Ø:

Termination:

Housing length:

Mechanical travel:

-40 °C to 80 °C (-40 °F to 176 °F)

30 Vdc

28,35 g (1.0 oz)

0,0127 mm (0.0005 in)

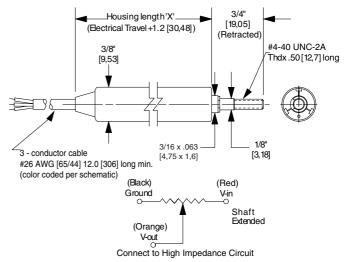
1/8 in

Cable

= Electrical travel + 1.20 in (30,48 mm)

= Electrical travel + 0.05 in (1,27 mm)

	Electrical Travel (in (mm))	Total Resistance (Ohm)
MLT0R5	0.5 (12,7)	750
MLT001	1.0 (25,4)	1500
MLT002	2.0 (50,8)	3000
MLT003	3.0 (76,2)	4500
MLT004	4.0 (101,6)	6000
MLT005	5.0 (127,0)	7500
MLT006	6.0 (152,4)	9000



OPTIONS

± 0.1 % Linearity

ELECTRICAL TRAVEL	REFERENCE	
2.0 (50,8)	MLT002N3000B5C	
3.0 (76,2)	MLT003N4500B5C	
4.0 (101,6)	MLT004N6000B5C	
5.0 (127,0)	MLT005N7500B5C	
6.0 (152,4)	MLT006N9000B5C	

± 0.25 % Linearity

ELECTRICAL TRAVEL	REFERENCE
1.0 (25,4)	MLT001N1500D5C

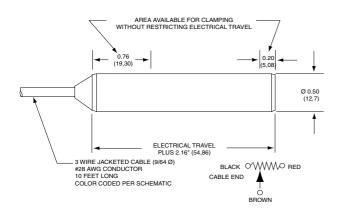
ELECTRICAL TRAVEL	REFERENCE
0.5 (12,7)	MLT0R5N0750F5C
1.0 (25,4)	MLT001N1500F5C
2.0 (50,8)	MLT002N3000F5C
3.0 (76,2)	MLT003N4500F5C
4.0 (101,6)	MLT004N6000F5C
5.0 (127,0)	MLT005N7500F5C
6.0 (152,4)	MLT006N9000F5C

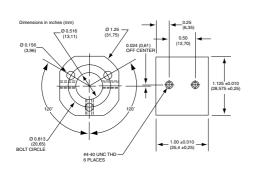
AQLT/AQMLT Series Shaftless, waterproof linear position transducer



AQLT Series

Housing length: Mechanical travel: = Electrical travel + 54,87 mm (2.16 in) = Electrical travel + 2,54 mm (0.1 in)





ELECTRICAL TRAVEL (MM (IN))	TOTAL RESISTANCE (OHM)	REFERENCE
152,4 (6.0)	6000	AQLT06N06KFC
304,8 (12.0)	12000	AQLT12N12KFC
457,2 (18.0)	18000	AQLT18N18KFC
609,6 (24.0)	24000	AQLT24N24KFC
762,0 (30.0)	30000	AQLT30N30KFC
965,2 (38.0)	38000	AQLT38N38KFC

The AQLT and AQMLT are shaftless waterproof linear potentiometers designed to operate in wet/washdown and in-tank environments.

The AQ series features an external actuator magnetically coupled to a position feedback element. The magnetic actuator replaces the shaft, found in traditional linear transducers, and eliminates the need for additional stroke length mounting space.

Precious metal dual wipers, MystR® proprietary conductive plastic, and anodized aluminum housings provide long life and reliable operation in numerous applications.

 Operating temperature:
 -40 °C to 80 °C (-40 °F to 176 °F)

 Supply voltage (max.):
 30 Vdc

 Linearity:
 ± 1.0 %

 Starting force (max.):
 AQMT
 56,7 g (2.0 oz)

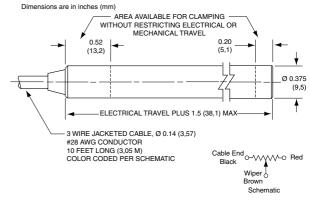
 AQMLT
 28,35 g (1.0 oz)

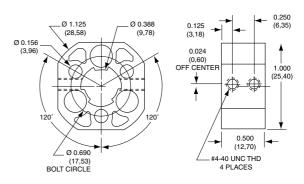
 Sealing:
 IP68

 Termination:
 Cable

AQMLT Series

Housing length: = Electrical travel + 38,1 mm (1.5 in) **Mechanical travel:** = Electrical travel + 2,54 mm (0.1 in)





ELECTRICAL TRAVEL (MM (IN))	TOTAL RESISTANCE (OHM)	REFERENCE
12,7 (0.5)	750	AQMLTR5N00750FC
25,4 (1.0)	1500	AQMLT01N01500FC
76,2 (3.0)	3000	AQMLT03N04500FC
152,4 (6.0)	9000	AQMLT06N09000FC
228,6 (9.0)	13500	AQMLT09N13500FC
304,8 (12.0)	18000	AQMLT12N18000FC

M22 Series Rotary position transducer



The M22 rotary potentiometer, available in servo and bushing mount, utilizes wear-resistant MystR® conductive plastic film combined with precious metal wipers to produce a quiet operating, low-noise, stable signal. Gold plated terminals eliminate soldering problems due to tarnish. The high-quality components are packaged in a cost-effective housing designed with an anodized aluminum face plate or nickel-plated brass bushing to handle assembly and operating loads. The integral internal terminations eliminate the need for internal wires which may break under vibration and thermal stress.

The M22 series rotary potentiometers are used in position-sensing applications which demand high reliability at low cost.

Operating temperature: Supply voltage (max.):		-40 °C to 85 °C (-40 °F to 185 °F)
Starting force (max.):	M22B	0.3 oz in (torque)
. ,	M22S	1.0 oz in (torque)
Total resistance:		2000 Ohm
Backlash (max.):		0.1°
Shaft Ø:		3,175 mm (0.125 in)
Termination:		Gold plated solder terminals
Housing size:		22,0 mm (0.87 in)
Bearing type:		Sleeve
Mechanical travel:	M22B	330°
	M22S	Continuous rotation
Electrical travel:	M22B	320°
	M22S	340°

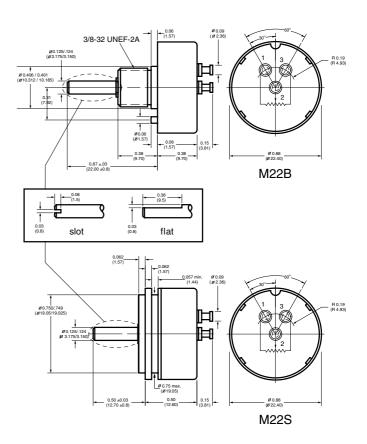
OPTIONS

Threaded bushing mount

LINEARITY	REFERENCE
± 0.5 %	M22B2KE1S
± 1.0 %	M22B2KF1S

Servo mount

LINEARITY	REFERENCE
± 0.25 %	M22S2KD1S
± 0.5 %	M22S2KE1S
± 1.0 %	M22S2KF1S



WPM Series Rotary position transducer, servo mount



Available in servo mount styles, the WPM Series rotary transducer provides long life by utilizing the proprietary MystR® conductive plastic film, precious metal wipers and shielded ball bearings on the stainless steel shaft.

The MystR® film provides exceptionally long rotational and dither life without sacrificing microlinearity or resolution. The shielded ball bearings ensure long life even with side load conditions.

 Operating temperature:
 -55 °C to 125 °C (-67 °F to 257 °F)

 Supply voltage (max.):
 60 Vdc

 Total resistance:
 5000 0hm

 Backlash (max.):
 0.01 %

 Shaft Ø:
 WPM5KA4*
 3,175 mm (0.125 in)

 WPM5KB1*
 6,35 mm (0.25 in)

Termination: Bearing type: Ball bearings
Mechanical travel: Continuous rotation
Approvals: WPMSKB1 * 6,35 mm (0.25 in)
Gold plated solder terminals
Bearing type: Ball bearings
Mchanical travel: Continuous rotation
MIL-PRF-39023 qulaified

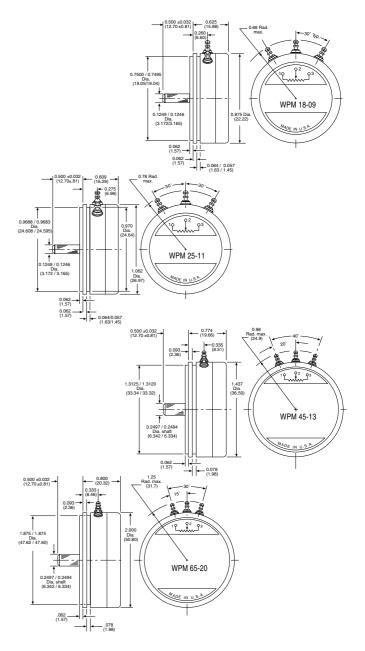
OPTIONS

A4

ELECTRICAL TRAVEL	STARTING FORCE (MAX.)	LINEARITY	REFERENCE
350°	0.8 oz in (torque)	± 0.075 %	WPM5KA4S4513
353°	1.0 oz in (torque)	± 0.075 %	WPM5KA4S6520

B1

ELECTRICAL TRAVEL	STARTING FORCE (MAX.)	LINEARITY	REFERENCE
340°	0.4 oz in (torque)	± 0.1 %	WPM5KB1S1809
345°	0.4 oz in (torque)	± 0.1 %	WPM5KB1S2511



Torque Watch Guages

The Torque Watch, an industry mainstay when an accurate indication of rotary force is necessary, is simple to use, requiring no special tools or setups. Available in three models they cover ranges from 0.003 to 200 inch-ounces. Attach the gauge to the device being measured, and simply rotate it, for a

Protection against over-torque is provided by a stainless steel internal rotation stop. The low range 366 Series will prevent damage from over-torque up to three times the normal range, whilst the mid range 641 Series and the high range 940 Series will prevent damage up to twice the normal range.

Models are available in standard (ounce inch), metric (gram centimeter) and System International (Newton meter) measuring options.

366 Series Low range 0.003 - 0.60 oz in

651 Series Mid range 0.05 - 40.0 oz in

940 Series **High range** 15.0 - 200.0 oz in



The Series 366 Torque Watch accurately measures very low torque. Three miniature adapter chucks allow simple coupling to the device being

The Series 651 Torque Watch provides accurate measurement of low static torque. A 1/4 inch keyed chuck provides a simple means of coupling



OPTIONS

to the device under measurement.

The Series 940 Torque Watch accurately measures torque in values that range form 15.0 to 200 oz/in. A 3/8 inch keyed chuck and 3/8 inch square socket driver adapter provide a simple means of coupling to the device under measurement.

Standard

OPTIONS Standard

Standard

Metric

OPTIONS

OUNCE INCHES	REFERENCE
0.06 to 0.6	366-0
0.01 to 0.1	366-2
0.003 to 0.03	366-3

REFERENCE

366-2M

DUNCE INCHES	REFERENCE
0.05 to 1.2	651C-1
1 to 20	651C-2
2 to 40	651C-3
0.1 to 2.4	651X-2
0.25 to 5	651X-3
0.5 to 10	651X-4

OUNCE INCHES	REFERENCE
30 to 200	940-1
15 to 100	940-2

Metric

1 to 7.5

0.2 to 2

GRAM CENTIMETER

Л	Лс	oti	ir
//	"	, , ,	IU

50 to 1.2 K 150 to 2.8 K

5 to 150

10 to 300

25 to 600

GRAM CENTIMETER

REFERENCE	
651C-1M	
651C-2M	
651C-3M	
651X-2M	

651X-3M

651X-4M

REFERENCE
940-1M
940-2M

System International

NEWTON METER	REFERENCE
0.25 to 1.4	940-1SI
0.1 to 0.7	940-2SI

System International

-	
NEWTON METER	REFERENCE
0.5 to 9	651C-1SI
10 to 140	651C-2SI
15 to 285	651C-3SI
1 to 18	651X-2SI
2 to 36	651X-3SI
5 to 70	651X-4SI

Clarostat Rotary Position Transducers

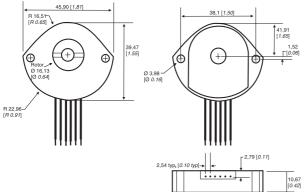
TH100 Series



The TH-100 Series puts Honeywell's proven variable-resistor technology to work in angle-management applications such as control-lever sensing and equipment position feedback. High performance and low cost make it attractive for a wide range of applications. Special electrical and mechanical configurations, including dual tracks, D-shape rotor holes, etc. are available on special order.

The device provides for angle measurements, has 152,4 mm (6.0 in) wire leads, a 6,35 mm (0.25 in) slotted thru hole and is sealed.

Power rating: 0.5 W max. Element type: Conductive plastic Terminal type: three 20 AWG Shaft: 6,35 mm (0.25 in) thru hole with .105 w x .090 d slot 38,1 mm (1.5 in) x 45,72 mm (1.8 in) Body: Electrical taper: Storage & operating temperature: -40 °C to 120 °C (-40 °F to 248 °F) Working voltage (max): 350 Vdc Linearity: ± 5% standard; to ± 1% special Total resistance: 10 K Total resistance tolerance: ± 15% **Rotational cycles:** > 1 million



OPTIONS

180° Rotation

TAPER	CABLE CONNECTOR	REFERENCE
Linear	No	640CS103A06NAAY

90° Rotation

TAPER	CABLE CONNECTOR	REFERENCE
Linear	No	640ES103A06NAAY

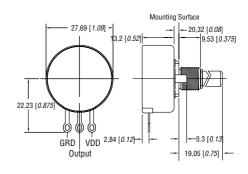
HRS100 Series, Hall-effect



The HRS100 provides angular position information for a variety of sensing and control applications in the automotive, marine, truck, off-road, industrial implementation, aerospace, and rail industries. The use of magnetically coupled information in place of a mechanical wiper assembly provides a long life, cost-effective solution for harsh environments that include temperature, vibration, dither, moisture and dirt.

This position sensor incorporates Hall-effect to provide a sensing device that will last for more than 50 million operations. The device is packaged in a metal housing with a 9,5 mm (0.375 in) diameter bushing and a 6,35 mm (0.25 in) diameter slotted shaft and solder lug terminals.

Terminal type: Straight solder lug **Bushing:** 9,52 mm (.375 in) FMS, includes C-ring Slotted 6,32 mm \pm 0,03 (0.249 in \pm 0.001) Shaft: Body: 27,79 mm (1.094 in) Ø Electrical taper: Linear Operating temperature: -40 °C to 85 °C (-40 °F to 185 °F) Supply voltage (max): 5 Vdc Linearity: ± 2% **Rotational cycles:** 10 million Mechanical operating angle:



OPTIONS

90° Rotation

SHAFT	LUG	REFERENCE
Slotted	Straight Solder	HRS100SSAB090

Clarostat Rotary Potentiometers and Position Transducers

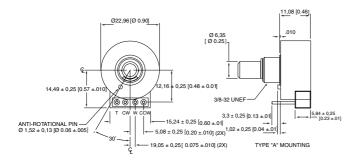
578 Series, Precision potentiometer



The 578 Series conductive plastic precision potentiometer puts Honeywell's proven variable resistor technology to work in a high performance, cost-effective device. With its compact size, rugged construction and advanced versatility, the 578 provides superior control for applications such as joy-stick controllers and position-sensing devices.

The model 578 features a 9,5 mm \times 9,5 mm (0.375 in \times 0.375 in) bushing, 6,35 mm \times 19,05 mm (0.25 in \times 0.75 in) slotted shaft, linear taper, and type A pc pins (please consult with the factory for custom OEM configurations).

0.5 W @ 70 °C (158 °F) Power rating: Element type: Conductive plastic PC pin type A Terminal type: **Bushing:** 9,52 mm (0.375 in) D x 9,52 mm (0.375 in) L 6,35 mm x 19,05 mm (0.25 in x 0.75 in) Slotted Shaft: Body: 22,86 mm (0.900 in) Ø Electrical taper: Linear Operating temperature: -40 °C to 100 °C (-40 °F to 212 °F) Working voltage: 400 Vdc Linearity: 1% Total resistance tolerance: ± 10% Revolutions: 5 million Mechanical rotation: 320° ± 5°



OPTIONS

1 k0hm Resistance

SHAFT	RESISTANCE TAPER	REFERENCE
Slotted stainless steel	Linear	578X1G48S102SA

5 kOhm Resistance

SHAFT	RESISTANCE TAPER	REFERENCE
Slotted stainless steel	Linear	578X1G48S502SA

10 k0hm Resistance

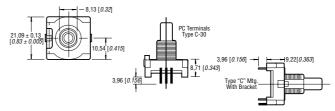
SHAFT	RESISTANCE TAPER	REFERENCE
Slotted stainless steel	Linear	578X1G48S103SA

574 Series, Commercial potentiometer



The 574 Series conductive plastic potentiometer offers low mounting profile, smooth feel, and robust construction with a thermoplastic housing, bushing, and shaft. Terminals are PC style with a bracket for vertical mounting. No hardware is included.

Power rating: 0.25 W @ 70 °C (158 °F) Element type: Conductive plastic Terminal type: PC terminals type C with C mounting bracket **Bushing:** M9 x 6,35 mm (0.25 in) L Shaft: 6,35 (0.25 in) Ø x 19,05 (0.75 in) L 21,08 mm (0.830 in) square Body: **Electrical taper:** Operating temperature: -40 °C to 120 °C (-40 °F to 248 °F) Working voltage: 350 Vac Linearity: ± 5% Total resistance tolerance: ± 20% **Rotational cycles:** 50,000 Mechanical rotation: 300° ± 5°



OPTIONS

Flatted Shaft

RESISTANCE 1 kOhm	TAPER Linear	REFERENCE 574SX1M48F102SD
10 kOhm	Linear	574SX1M48F103SD
100 kOhm	Linear	574SX1M48F104SD
50 kOhm	Linear	574SX1M48F503SD

Slotted Shaft

RESISTANCE	TAPER	REFERENCE
1 kOhm	Linear	574SX1M48S102SD
10 kOhm	Linear	574SX1M48S103SD
100 kOhm	Linear	574SX1M48S104SD
50 kOhm	Linear	574SX1M48S503SD



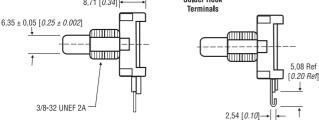
575 Series, Commercial potentiometer



The 575 Series conductive plastic potentiometer offers a smooth feel and robust construction, with a thermoplastic housing, bushing, and shaft. Terminals are solder-hook style for panel mounting. No hardware is included.

Power rating: 0.5 W @ 70 °C (158 °F) Element type: Conductive plastic Terminal type: Solder hook-200 grid **Bushing:** 9,52 mm (.375 in) D x 6,35 mm (0.25 in) L Shaft: 6,35 mm (0.25 in) Ø x 19,05 mm (0.75 in) L Body: 21,08 mm (0.830 in) square Electrical taper: Linear -40 °C to 120 °C (-40 °F to 248 °F) Operating temperature: Working voltage: 350 Vac Linearity: ± 5% ± 20%

Total resisteance tolerance: $\pm 20\%$ Rotational cycles: 50,000 Mechanical rotation: $300^\circ \pm 5^\circ$



OPTIONS

Flatted Shaft

TAPER	REFERENCE
Linear	575SX1A48F102SS
Linear	575SX1A48F103SS
Linear	575SX1A48F503SS
	Linear Linear

Slotted Shaft

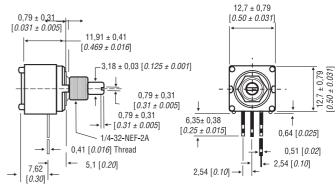
RESISTANCE	TAPER	REFERENCE
1 kOhm	Linear	575SX1A48S102SS
10 k0hm	Linear	574SX1A48S103SS
50 kOhm	Linear	574SX1A48S503SS

590 Series, Commercial potentiometer



The 590 Series conductive plastic modular potentiometer features low electrical noise, smooth feel, robust construction, and brass bushing and shaft. Terminals are PC style. Hardware included. Multiple sections(up to three) are available on special order.

Rotational cycles: \pm 20 % (1 MOhm and over) Mechanical rotation: \pm 20 % (2 Mohm and over) \pm 20 % (1 MOhm and over) \pm 20 % (1 MOhm and over) \pm 20 % (2 Mohm and over) \pm 20 % (1 MOhm and over)



OPTIONS

Slotted Shaft

RESISTANCE	TAPER	REFERENCE
100 Ohm	Linear	590SX1N56S101SP
500 Ohm	Linear	590SX1N56S501SP
1 kOhm	Linear	590SX1N56S102SP
5 kOhm	Linear	590SX1N56S502SP
10 k0hm	Linear	590SX1N56S103SP
100 k0hm	Linear	590SX1N56S104SP
500 k0hm	Linear	590SX1N56S504SP
1 MOhm	Linear	590SX1N56S105SP

Clarostat Rotary Potentiometers and Position Transducers (continued)

380 Series, Industrial potentiometer

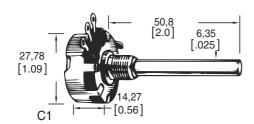


The 380 Series "Quiet One" is a 2-watt conductive plastic potentiometer offering superior dynamic noise and a long rotational life. It meets MIL-R-94 specifications where applicable.

Approvals: MIL-R-94 Power rating: 2.0 W max. Conductive plastic Element type: Terminal type: Solder lug Shaft: Slotted Body: 27,79 mm (1.094 in) Ø Electrical taper: Linear -55 °C to 120 °C (-67 °F to 248 °F) Operating temperature: Working voltage: Linearity: ± 10% (up to 500 kOhms) Total resistance tolerance: ± 20 % (1 MOhm and over) **Rotational cycles:** 100,000 **Mechanical rotation:** 312° ± 3°

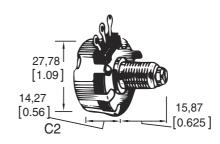
OPTIONS

C1: 2.0 in (50,8 mm) Round Shaft; 0.375 in (9,5 mm) L bushing



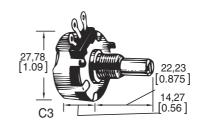
RESISTANCE	REFERENCE
100 Ohm	380C1100
250 Ohm	380C1250
500 Ohm	380C1500
1 kOhm	380C11000
1.5 kOhm	380C11500
2 kOhm	380C12000
2.5 kOhm	380C12500
5 kOhm	380C15000
10 kOhm	380C110K
15 kOhm	380C115K
20 kOhm	380C120K
25 kOhm	380C125K
50 kOhm	380C150K
100 k0hm	380C1100K
200 kOhm	380C1200K
250 kOhm	380C1250K
500 kOhm	380C1500K
1 MOhm	380C11MEG

C2: 0.625 in (15,88 mm) screwdriver slotted shaft; 0.5 in (12,7 mm) L locking bushing



RESISTANCE	REFERENCE
250 Ohm	380C2250
1 kOhm	380C21000
5 kOhm	380C25000
10 kOhm	380C210K
25 kOhm	380C225K
50 kOhm	380C250K
100 kOhm	380C2100K
250 kOhm	380C2250K
1 MOhm	380C21MEG

C3: 0.875 in (22,23 mm) shaft; 0.375 in (9,5 mm) L bushing



RESISTANCE	REFERENCE
100 Ohm	380C3100
250 Ohm	380C3250
500 Ohm	380C3500
1 kOhm	380C31000
2 kOhm	380C32000
2.5 kOhm	380C32500
5 kOhm	380C35000
10 kOhm	380C3310K
25 kOhm	380C325K
50 kOhm	380C350K
100 kOhm	380C3100K
150 kOhm	380C3150K
200 kOhm	380C3200K
250 kOhm	380C3250K
500 kOhm	380C3500K
1 MOhm	380C31MEG
5 MOhm	380C35MEG

RV4 MIL Series potentiometer

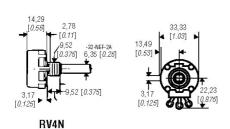


The RV4 is a dual-marked potentiometer with all the fine features of the 380 Series in a more economical package. It is built in strict accordance with MIL-R-94.

Approvals: MIL-R-94 Power rating: 2.0 W max. Conductive plastic Element type: Solder lug Terminal type: Shaft: Slotted 27,79 mm (1.094 in) Ø Body: Electrical taper: Linear -55 °C to 120 °C (-67 °F to 248 °F) Operating temperature: Working voltage: Linearity: ± 5% **Rotational cycles:** 25,000 Mechanical rotation: 312° ± 3°

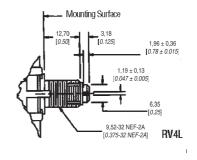
OPTIONS

Standard Bushing, 0.875 in (22,23 mm) shaft length



RESISTANCE	TOLERANCE	REFERENCE
100 Ohm	± 10%	RV4NAYSD101A
250 Ohm	± 10%	RV4NAYSD251A
500 Ohm	± 10%	RV4NAYSD501A
1 kOhm	± 10%	RV4NAYSD102A
2.5 kOhm	± 10%	RV4NAYSD252A
5 kOhm	± 10%	RV4NAYSD502A
10 k0hm	± 10%	RV4NAYSD103A
25 kOhm	± 10%	RV4NAYSD253A
50 kOhm	± 10%	RV4NAYSD503A
100 k0hm	± 10%	RV4NAYSD104A
250 kOhm	± 10%	RV4NAYSD254A
500 kOhm	± 10%	RV4NAYSD504A
750 Kohm	± 10%	RV4NAYSD754A
1 MOhm	± 10%	RV4NAYSD105A
5 MOhm	± 20%	RV4NAYSD505B

Locking Bushing



RESISTANCE	TOLERANCE	REFERENCE
100 Ohm	± 10%	RV4LAYSA101A
250 Ohm	± 10%	RV4LAYSA251A
500 Ohm	± 10%	RV4LAYSA501A
1 kOhm	± 10%	RV4LAYSA102A
2.5 kOhm	± 10%	RV4LAYSA252A
5 kOhm	± 10%	RV4LAYSA502A
10 k0hm	± 10%	RV4LAYSA103A
25 kOhm	± 10%	RV4LAYSA253A
50 kOhm	± 10%	RV4LAYSA503A
100 k0hm	± 10%	RV4LAYSA104A
250 k0hm	± 10%	RV4LAYSA254A
500 k0hm	± 10%	RV4LAYSA504A
750 k0hm	± 10%	RV4LAYSA754A
1 MOhm	± 10%	RV4LAYSA105A
5 MOhm	± 20%	RV4LAYSA505B

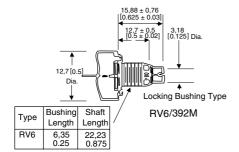
Clarostat Rotary Potentiometers and Position Transducers (continued)

RV6/392M MIL Series potentiometer



RV6/392M Series are economical potentiometers designed to meet wave soldering applications for mounting PC boards. They meet flow solderability and washability test requirements, and MIL-R-94 standard apply.

Approvals: MIL-R-94 0.5 W max. Power rating: Element type: Conductive plastic Terminal type: Solder hook Shaft: Slotted Body: 12,7 mm (0.5 in) Ø Electrical taper: Operating temperature: -40 °C to 120 °C (-40 °F to 248 °F) Working voltage: 350 Vdc Linearity: Total resistance tolerance: ± 10% (up to 500 kOhms) ± 20 % (1 MOhm and over) **Rotational cycles:** 50,00Ó Mechanical rotation: 295° ± 5°



OPTIONS

Standard Bushing, 6,35 mm (0.25 in) L; 0.875 in (22,23 mm) shaft length

DEGLOTANCE	DEFENSE
RESISTANCE	REFERENCE
100 Ohm	RV6NAYSD101A
250 Ohm	RV6NAYSD251A
500 Ohm	RV6NAYSD501A
1 kOhm	RV6NAYSD102A
2.5 kOhm	RV6NAYSD252A
5 kOhm	RV6NAYSD502A
10 kOhm	RV6NAYSD103A
25 kOhm	RV6NAYSD253A
50 kOhm	RV6NAYSD503A
100 kOhm	RV6NAYSD104A
250 kOhm	RV6NAYSD254A
500 kOhm	RV6NAYSD504A
1 MOhm	RV6NAYSD105A

Locking Bushing, 12,7 mm (0.50 in) L; 0.625 in (15,88 mm) shaft length

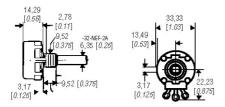
RESISTANCE	REFERENCE
100 Ohm	RV6LAYSA101A
250 Ohm	RV6LAYSA251A
500 Ohm	RV6LAYSA501A
1 kOhm	RV6LAYSA102A
2.5 kOhm	RV6LAYSA252A
5 kOhm	RV6LAYSA502A
10 kOhm	RV6LAYSA103A
25 kOhm	RV6LAYSA253A
50 kOhm	RV6LAYSA503A
100 k0hm	RV6LAYSA104A
250 k0hm	RV6LAYSA254A
500 kOhm	RV6LAYSA504A
1 MOhm	RV6LAYSA105A

53 Series potentiometer



The 53 Series has all the fine features of the Series 380 in a more economical package. It is available with a 50,8 mm [2.0 in] long shaft.

Power rating: 2.0 W max. Element type: Conductive plastic Terminal type: Solder lug Shaft: Slotted, 50,8 mm (2.0 in) L 27,79 mm (1.094 in) Ø Body: **Electrical taper:** Linear Operating temperature: -55 °C to 120 °C (-67 °F to 248 °F) Working voltage: 500 Vdc Linearity: ± 5% **Rotational cycles:** 25,000 Mechanical rotation: 312° ± 3°



OPTIONS

Standard Bushing, 2.0 in (50,8 mm) shaft length

RESISTANCE	TOLERANCE	REFERENCE
100 Ohm	± 10%	53C1100
250 Ohm	± 10%	53C1250
500 Ohm	± 10%	53C1500
1 kOhm	± 10%	53C11K
2.5 kOhm	± 10%	53C12500
5 kOhm	± 10%	53C15K
10 kOhm	± 10%	53C110K
25 kOhm	± 10%	53C125K
50 kOhm	± 10%	53C150K
100 kOhm	± 10%	53C1100K
150 kOhm	± 10%	53C1150K
250 kOhm	± 10%	53C1250K
500 kOhm	± 10%	53C1500K
750 kOhm	± 10%	53C1750K
1 MOhm	± 20%	53C11MEG
2.5 MOhm	± 20%	53C12.5MEG
5 MOhm	± 20%	53C15MEG

585 Series, Commercial potentiometer

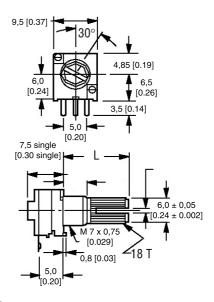


Our Series 585 offers a robust construction in a low-cost commercial package, using carbon composition elements and a metal shaft and bushing.

Power rating: 0.05 W max. @ 40 °C
Element type: Carbon composition
Terminal type: 3 in-line
Bushing: M 7 x 0.75 thread, 7 mm L
Shaft: 6,0 mm (0.24 in) Ø by 25,0 mm (0.98 in) L
Flatted shaft: 12,0 mm (0.47 in) long by 4,5 mm (0.18 in) D standard; round

end available

Body:9,5 mm (0.37 in) squareOperating temperature: $-55 \,^{\circ}\text{C}$ to $120 \,^{\circ}\text{C}$ ($-67 \,^{\circ}\text{F}$ to $248 \,^{\circ}\text{F}$)Resistance tolerance: $\pm 20\%$ Rotational cycles:10,000Mechanical rotation: 300°



OPTIONS

Linear taper

RESISTANCE	SECTION	REFERENCE
1 kOhm	Single	585SX4Q25F102SP
5 kOhm	Single	585SX4Q25F502SP
10 kOhm	Single	585SX4Q25F103SP
1 kOhm	Double	585DX4Q25F102SP
5 kOhm	Double	585DX4Q25F502SP
10 k0hm	Double	585DX4Q25F103SP

Audio taper

RESISTANCE	SECTION	REFERENCE
1 kOhm	Single	585SX4Q25F102ZP
5 kOhm	Single	585SX4Q25F502ZP
10 k0hm	Single	585SX4Q25F103ZP