

CX Series

USB Type-C Connector







USB from Hirose Electric: Standard connections, inspired solutions.

Overview

The CX Series connectors conform to the next-generation USB standard USB Type-C[®]. Its use as a standard interface is expected to spread to a wide variety of devices in the consumer, industrial machinery and automotive markets.

USB Type-C[®] is a registered trademark of USB Implementers Forum, Inc.

Features

USB Type-C compliant interface connector

- High speed transmission: 20Gbps / USB4 Gen.2x2 5Gbps / USB3.0 480Mbps / USB2.0
- Supports 5A, 48V, 240W (Products supporting 6A are also available.)



2. Reversible plug orientation ensures easy insertion




3. Clear Tactile Click (Excellent Lock Design)

The CX Series has a superior click feel when mating and is designed to prevent incomplete mating.

4. Wide Product Variation

Receptacle

- PCB Mounting Type
 - Mid-Mount
 - Top-Mount
- Mounting Methods
 - Right Angle Hybrid (SMT+THR*) *THR: Through Hole Reflow
 - Right Angle SMT (Double-row / Single-row)
 - Vertical SMT
- Water/Dust Resistant Type (IEC60529 Standard)
 - IP54, Test Conditions (Unmated)
 - * Water Resistance: Spray 10L/min of water at 50-150Kpa for 10 minutes
 - * Dust Resistance: Left the connector in a test chamber containing talcum powder with a density of 2 kg/m³ and particle size less than 75 µm
 - IP68, Test Conditions (Unmated) * Water Resistance: Immersed in 1.5 meters water depth for 30 minutes
 - * Dust Resistance: Left the connector in a test chamber containing 2 kg/m³ talcum powder(particles less than 75 μm) under a maximum decompression of 2 kPa for 8 hours
 - IP69K, Test Conditions (Unmated) * Water Resistance: Spray 80°C water at 8-10Mpa for 30 seconds in each of 4 angles from 10-15cm
 - * Dust Resistance: Left the connector in a test chamber containing 2 kg/m³ talcum powder(particles less than 75 μm) under a maximum decompression of 2 kPa for 8 hours
- Available in a variety of options including space-saving, low profile and robust types



Receptacle Variations

Plug

- PCB Mounting Type
 - Top-Mount
- •Plug Unit, Plug Shell
- •Slim Type
- Screw Locking Types
 - Dual screw
 - Single screw



No chlorine or bromine exceeding the standard value is used in the connector.

* As defined by IEC 61249-2-21 Br: 900ppm max., Cl: 900ppm max., Br+Cl: 1500ppm max.



Plug Variations

Product Specifications

Rated Current	5A	Power: 1.25A Max. (A1, A4, A9, A12, B1, B4, B5, B9, B12) Other: 0.25A	Operating Temperature (Note 1)	-40 to +105°C
Rated Current	6A	Power: 1.5A Max. (A1, A4, A9, A12, B1, B4, B5, B9, B12) Other: 0.25A	Operating Humidity Range	95% RH Max. (No condensation)
Date d Valtage	48V AC/DC Max.		Storage Temperature (Note 2)	-10 to +60°C
Rated Voltage			Storage Humidity Range (Note 2)	15 to 70% RH (No condensation)

Items	Specifications	Conditions	
Contact Resistance	40mΩ Max. (Initial)	Measured at 100mA (DC or 1000Hz)	
Withstanding Voltage	No insulation breakdown	100V AC for 1 min.	
Mating Durability	Contact resistance : Increase by $10m\Omega$ or less from the initial value.	10000 insertion / extraction cycles	
Overall Insertion / Extraction Force	Insertion: 5-20N Extraction: 8-20N (Initial), 6-20N (After Testing)	Measured with applicable connector	

Note 1: Includes the temperature rise due to current flow.

Note 2: The term "storage" refers to products stored for long period of time prior to mounting and use.

Operating Temperature and Humidity Range are applicable when non-powered after PCB mounting and when temporarily stored during transportation.

Note 3: Information contained in this catalog represents general requirements for this Series. Please refer to product specifications sheet for detail each of products.

Materials / Finish

Receptacle

Component	Materials	Color / Finish	Remarks
Insulator	Thermoplastic	Black	UL94V-0
Contact	Copper Alloy	Gold Plating	-
Ground Plate	Stainless Steel	-	-
Mid Plate	Stainless Steel	Nickel Plating	-
Shell	Stainless Steel	Nickel Plating	-

Plug

Component	Materials	Color / Finish	Remarks
Insulator	Thermoplastic	Black	UL94V-0
Contact	Copper Alloy	Gold Plating	-
Lock Spring	Stainless Steel	Nickel Plating	-
Ground Spring	Stainless Steel	Nickel Plating	-
Shell	Stainless Steel	Nickel Plating	-

Note: Information contained in this catalog represents general requirements for this Series. Please refer to product drawing for details on each of the products.

Product Number Structure

Refer to the chart below when determining the product specifications from the product number. Please select from the product numbers listed in this catalog when placing orders.

Receptacle

CX 90 M W 2 G - 24 P # 9

Plug

CX 60 - 24 S - UNIT

CX 60 - SLDA

1 Series Name	СХ	CX Series
② Mounting Type	60 70 80,81 90	Paddle Card (PCB Wire Soldering) Right Angle Hybrid (SMT+THR) *THR:Through Hole Reflow Vertical SMT Right Angle SMT
PCB Mounting Type	B M	Top-Mount Mid-Mount
4 Special Specification I	Blank W WD	Standard Water/Dust Resistance Water/Dust Resistance with Drawn shell
5 Serial No. I	-	None or 1, 2, 3,, 1A, 1B,
6 Special Specification II	Blank G	Standard With Gasket
7 No. of Pos.	-	16, 24
Contact Type	P S	Male Contacts Female Contacts
Serial No. II	-	None or 1, 2, 3,
10 Plug Components	UNIT SLDA	Plug Unit Plug Shell
① Cable Length	1000	1000mm
① Cable Assembly Type	C CD CS	Type-C to Type-C, Standard (Non-Screw) Type-C to Type-C, Screw locking type (Dual screw) Type-C to Type-C, Screw locking type (Single screw)
⑤ Serial No. III	-	None or 1, 2, 3,

Product Variation

Water/Dust Resistant Receptacle

PCB Mounting Type	Mounting Method	Part No.	Product Image	No. of Pos.	Transmission Speed	Rated Current	IP Code (Note)	Gasket		
		CX90MW9-24P	NOS CHOCOMO 7.25°		20Gbps USB4 Gen.2x2	5A	IP54	With		
	Right Angle SMT	CX90MW9-24P1	NS CHOOMS 260	24pos.				Gasket		
	Double-row	CX90MWD2-24P		24μ05.			IP68 & IP69К	Without Gasket		
Mid-Mount		CX90MWD2G-24P			5Gbps					
	Right Angle SMT & Screw Single-row	CX90MW6-16P				6A				
	Right Angle SMT Single-row	CX90MW8-16P	NOS CHOROLINI 160	16pos.	480Mbps		IP54			
		CX90MW8-16P1	165 CHOCKED 158				IP68 & IP69K	With		
	Right Angle SMT	CX90BW1-24P	AS COMMANDE TO THE PARTY OF THE	24nos	20Gbps	EA	IP54	Gasket		
Ton Mount	Double-row	CX90BW1-24P1	COSCHI ZANI	24pos.	USB4 Gen.2x2	I	5A	5A	IP68 & IP69K	
Top-Mount	Right Angle SMT Single-row	CX90BW-16P(001)	IS CHAIR LEAD TO THE PARTY OF T	— 16pos. 480Mbps	49014		IP54			
		CX90BW-16P1				IP68 & IP69K				

Note: Test Conditions (Unmated)

- IP54 : Water Resistance : Spray 10L/min of water at 50-150Kpa for 10 minutes

Dust Resistance : Left the connector in a test chamber containing talcum powder with a density of 2 kg/m³ and particle size less than 75 μm

- IP68 : Water Resistance $\,\,$: Immersed in 1.5 meters water depth for 30 minutes

Dust Resistance : Left the connector in a test chamber containing 2 kg/m³ talcum powder(particles less than 75 μm) under a maximum decompression of 2 kPa for 8 hours

- IP69K : Water Resistance : Spray 80°C water at 8-10Mpa for 30 seconds in each of 4 angles from 10-15cm

Dust Resistance : Left the connector in a test chamber containing 2 kg/m² talcum powder(particles less than 75 μm) under a maximum

decompression of 2 kPa for 8 hours

Standard Receptacle

*THR: Through Hole Reflow

PCB Mounting Type	Mounting Method	Part No.	Product Image	No. of Pos.	Transmission Speed	Rated Current	Features
		CX70M-24P1					Space-Saving 8.35mm Depth
					5Gbps	5A	TID No. 5,200,000,077
	Right Angle Hybrid (SMT+THR*)	CX70M-24P2		– 24pos.	36863	571	Space-Saving 7.95mm Depth
Mid-Mount		CX70M1-24P		2 1003.	20Gbps USB4	6A	Space-Saving Shell Spring Design
	Right Angle SMT Double-row	CX90M3-24P			Gen.2x2	5A	Space-Saving Shell Spring Design
	Right Angle	CX90M-16P		16pos. 480Mbps	6A	Space-Saving Round Shell Type	
	Single-row	CX90MF-16P		10003.	400Mbp3	UA.	Space-Saving Flat Shell Type
	Vertical SMT	CX80B1-24P					Low Profile
							TID No. 5,200,000,701
		CX80B2-24P	U U				Low Profile Shell Spring Design
				_			TID No. 8295
		CX90B1-24P					Robust Shell Through-Hole Height: 0.6mm
				24pos.	20Gbps USB4		TID No. 5,200,000,499
	Right Angle	CX90B1B-24P			Gen.2x2		Robust Shell Through-Hole Height: 1.2mm
Top-Mount	SMT					5A	TID No. 4626
	Double-row	CX90B2-24P				54	Shell Spring Design Shell Through-Hole Height: 1.2mm TID No. 7365
		CX90B2-24P1	The Cooker State				Shell Spring Design Shell Through-Hole Height: 0.6mm
	Right Angle	CX90B-16P			480Mbps		Space-Saving Round Shell Type
	SMT Single-row	CX90B-16P1		16pos.			Space-Saving Shell Spring Design Flat Shell Type
							TID No. 9312

Plug

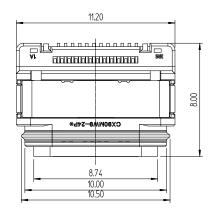
Туре	Style	Part No.	Product Image	No. of Pos.	Transmission Speed	Rated Current	Features
PCB	Vertical	CX81B-24S	GISTE AND CHARLES				Top-Mount With Lock Latch (Note)
Mounting	SMT	CX81B-24S1	Research Control of the Control of t	24pos.	20Gbps USB4 Gen.2x2	5A	Top-Mount Without Lock Latch (Note)
Plug Unit	Paddle Card SMT Double-row (PCB Wire Soldering)	CX60-24S-UNIT					Slim Type TID No. 5,200,000,291
Plug Shell	-	CX60-SLDA			-		Slim Type
		CX60-24S-1000-C1					Double-Ended, Cable Length:1m Slim Type TID No. 5648
Cable Assembly	-	CX60-24S-1000-CD		24pos.	20Gbps USB4 Gen.2x2	5A	Double-Ended, Cable Length:1m Screw Locking Type [Dual Screw]
		CX60-24S-1000-CS					Double-Ended, Cable Length:1m Screw Locking Type [Single Screw]

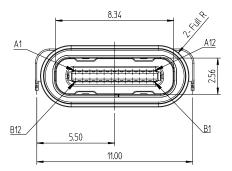
Note: The~CX81B-24S~and~CX81B-24S1~have~the~same~dimensions~except~with~or~without~a~lock~latch.

Water/Dust Resistant Receptacle

Mid-Mount, Right Angle (SMT Double-row), 24pos., Supports 20Gbps & 5A, With Gasket



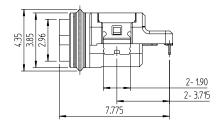


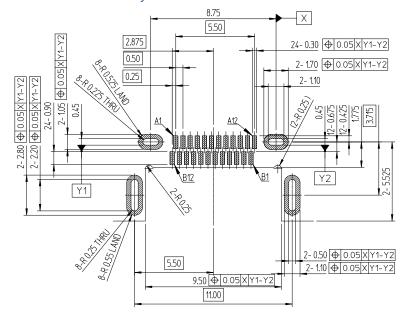


Part No.	HRS No.	IP Code	Purchase Unit	
CX90MW9-24P	CL 0480-1040-0-00	IP54	1400 nos nos rool	
CX90MW9-24P1	CL 0480-1041-0-00	IP68 & IP69K	1400pcs per reel	

Unit: mm

- IP54, Test Conditions (Unmated)
- * Water Resistance :
 - Spray 10L/min of water at 50-150Kpa for 10 minutes
- * Dust Resistance : Left the connector in a test chamber containing talcum powder with a density of 2 kg/m³ and particle size less than 75 μm
- IP68, Test Conditions (Unmated)
- * Water Resistance :
- Immersed in 1.5 meter water depth for 30 minutes
- * Dust Resistance :
- Left the connector in a test chamber containing $2 \, kg/m^3$ talcum powder (particles less than 75 μ m) under a maximum decompression of $2 \, kPa$ for 8 hours.
- IP69K, Test Conditions (Unmated)
 - * Water Resistance :
 - Spray 80°C water at 8-10Mpa for 30 seconds in each of 4 angles from 10-15cm
- * Dust Resistance :
- Left the connector in a test chamber containing $2 \, kg/m^3$ talcum powder (particles less than 75 μ m) under a maximum decompression of $2 \, kPa$ for 8 hours.

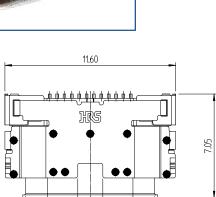




Unit: mm

Mid-Mount, Right Angle (SMT Double-row), 24pos., Supports 5Gbps & 5A, Without Gasket





1.70

130

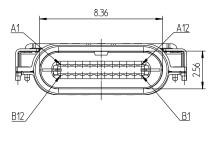
Part No.	HRS No.	IP Code	Purchase Unit	
CX90MWD2-24P	CL 0480-0609-0-00	IP68 & IP69K	1500pcs per reel	

- IP68, Test Conditions (Unmated)
 - Water Resistance :
 - Immersed in 1.5 meter water depth for 30 minutes
 - * Dust Resistance :

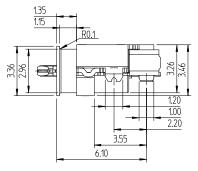
Left the connector in a test chamber containing 2 kg/m³ talcum powder (particles less than 75 $\mu m)$ under a maximum decompression of 2 kPa for 8 hours.

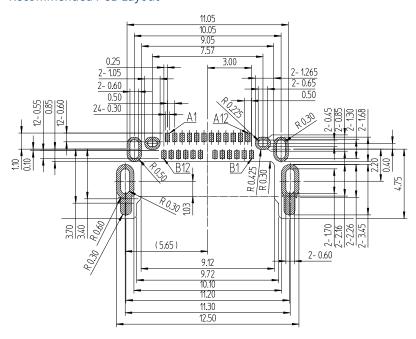
- IP69K, Test Conditions (Unmated)
- * Water Resistance :
- Spray 80°C water at 8-10Mpa for 30 seconds in each of 4 angles from 10-15cm
- * Dust Resistance :

Left the connector in a test chamber containing 2 kg/m³ talcum powder (particles less than 75 μm) under a maximum decompression of 2 kPa for 8 hours.



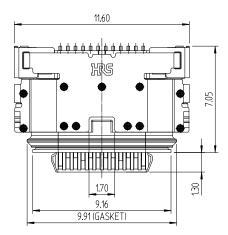
8.76 9.16

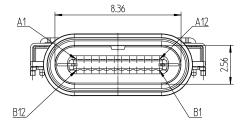




Mid-Mount, Right Angle (SMT Double-row), 24pos., Supports 5Gbps & 5A, With Gasket







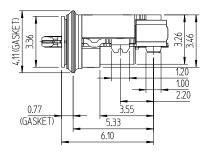
Part No.	HRS No.	IP Code	Purchase Unit	
CX90MWD2G-24P	CL 0480-0770-0-00	IP68 & IP69K	1500pcs per reel	

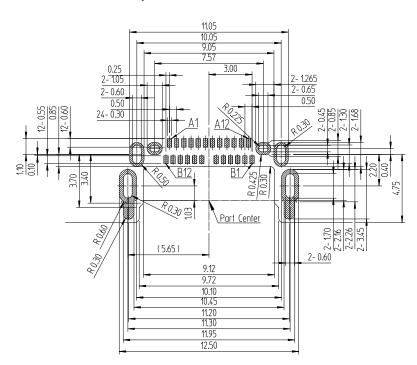
Unit: mm

- IP68, Test Conditions (Unmated)
- * Water Resistance :
- Immersed in 1.5 meter water depth for 30 minutes
- * Dust Resistance :

Left the connector in a test chamber containing 2 kg/m³ talcum powder (particles less than 75 μ m) under a maximum decompression of 2 kPa for 8 hours.

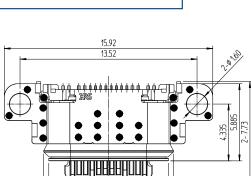
- IP69K, Test Conditions (Unmated)
- * Water Resistance :
- Spray 80°C water at 8-10Mpa for 30 seconds in each of 4 angles from 10-15cm
- * Dust Resistance :
- Left the connector in a test chamber containing 2 kg/m³ talcum powder (particles less than 75 μ m) under a maximum decompression of 2 kPa for 8 hours.





Mid-Mount, Right Angle (SMT Single-row), 16pos., Supports 480Mbps & 6A, With Gasket, Screw Mounting Design



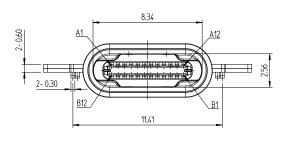


			Unit : mm
Part No.	HRS No.	IP Code	Purchase Unit
CX90MW6-16P	CL 0480-0857-0-00	IP68 & IP69K	1500pcs per reel

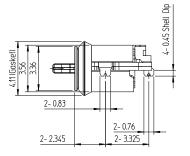
- IP68, Test Conditions (Unmated)
- * Water Resistance :
- Immersed in 1.5 meter water depth for 30 minutes
- * Dust Resistance :

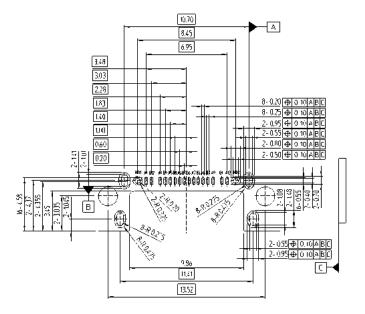
Left the connector in a test chamber containing 2 kg/m³ talcum powder (particles less than 75 $\mu\text{m})$ under a maximum decompression of 2 kPa for 8 hours.

- IP69K, Test Conditions (Unmated)
- * Water Resistance :
- Spray 80°C water at 8-10Mpa for 30 seconds in each of 4 angles from 10-15cm
- * Dust Resistance:
- Left the connector in a test chamber containing 2 kg/m³ talcum powder (particles less than 75 μm) under a maximum decompression of 2 kPa for 8 hours.



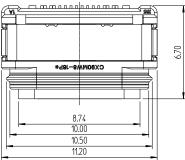
9.14 9.91 (Gasket)

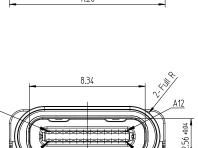




Mid-Mount, Right Angle (SMT Single-row), 16pos., Supports 480Mbps & 5A, With Gasket







11.00

_B1

	Unit : mm		
Part No.	HRS No.	IP Code	Purchase Unit
CX90MW8-16P	CL 0480-1036-0-00	IP54	1400000000000000
CX90MW8-16P1	CL 0480-1037-0-00	IP68 & IP69K	1400pcs per ree

- IP54, Test Conditions (Unmated)
- * Water Resistance
- Spray 10L/min of water at 50-150Kpa for 10 minutes
- * Dust Resistance :

Left the connector in a test chamber containing talcum powder with a density of 2 kg/m³ and particle size less than 75 μm

- IP68, Test Conditions (Unmated)

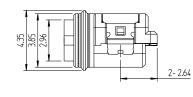
 * Water Resistance:

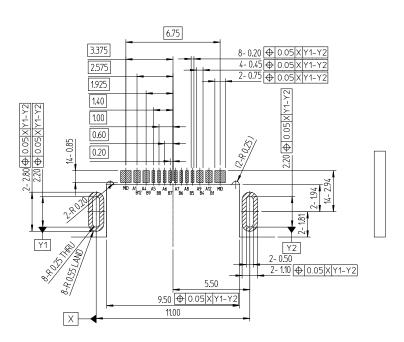
Immersed in 1.5 meter water depth for 30 minutes

* Dust Resistance :

Left the connector in a test chamber containing 2 kg/m³ talcum powder (particles less than 75 $\mu m)$ under a maximum decompression of 2 kPa for 8 hours.

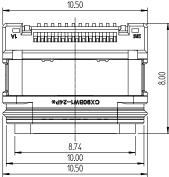
- IP69K, Test Conditions (Unmated)
- * Water Resistance :
- Spray 80°C water at 8-10Mpa for 30 seconds in each of 4 angles from 10-15cm
- - Left the connector in a test chamber containing 2 kg/m³ talcum powder (particles less than 75 μm) under a maximum decompression of 2 kPa for 8 hours.



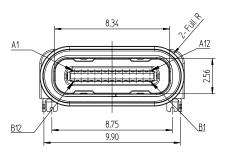


Top-Mount, Right Angle (SMT Double-row), 24pos., Supports 20Gbps & 5A, With Gasket





-	10	.50		1
V				
				8.00
االا		i		_
	*d\$Z-L	CX80BM		
	*d\$Z-L	CX80BA		



			Unit : mm
Part No.	HRS No.	IP Code	Purchase Unit
CX90BW1-24P	CL 0480-1038-0-00	IP54	1400 per per reel
CX90BW1-24P1	CL 0480-1039-0-00	IP68 & IP69K	1400pcs per reel

- IP54, Test Conditions (Unmated)
- * Water Resistance :
- Spray 10L/min of water at 50-150Kpa for 10 minutes
- * Dust Resistance :

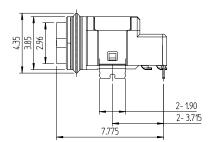
Left the connector in a test chamber containing talcum powder with a density of 2 kg/m³ and particle size less than 75 μm

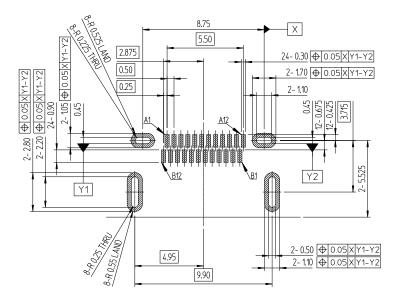
- IP68, Test Conditions (Unmated)

 * Water Resistance:
- Immersed in 1.5 meter water depth for 30 minutes
- * Dust Resistance :

Left the connector in a test chamber containing 2 kg/m³ talcum powder (particles less than 75 $\mu m)$ under a maximum decompression of 2 kPa for 8 hours.

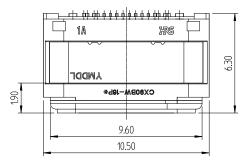
- IP69K, Test Conditions (Unmated)
 - * Water Resistance :
- Spray 80°C water at 8-10Mpa for 30 seconds in each of 4 angles from 10-15cm
- Left the connector in a test chamber containing 2 kg/m³ talcum powder (particles less than 75 μm) under a maximum decompression of 2 kPa for 8 hours.





Top-Mount, Right Angle (SMT Single-row), 16pos., Supports 480Mbps & 5A, With Gasket





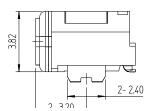
	8.34 →	
<u>A1</u>	1	<u>A12</u>
		256
<u>B12</u>		<u>B1</u>

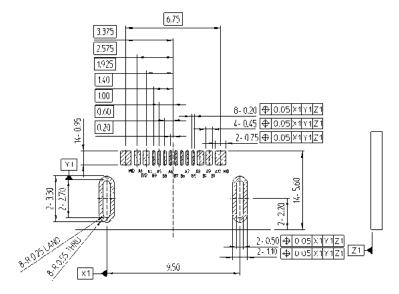
	Part No.	HRS No.	IP Code	Purchase Unit
	CX90BW-16P(001)	CL 0480-1034-0-00	IP54	1400ncc por rool
CX90BV	CX90BW-16P1	CL 0480-1035-0-00	IP68 & IP69K	1400pcs per reel
- IP54. Test Conditions (Unmated)				

Unit: mm

- * Water Resistance :
- Spray 10L/min of water at 50-150Kpa for 10 minutes
- * Dust Resistance :
- Left the connector in a test chamber containing talcum powder with a density of 2 kg/m³ and particle size less than 75 μm
- IP68, Test Conditions (Unmated)

 * Water Resistance:
- Immersed in 1.5 meter water depth for 30 minutes
- * Dust Resistance :
- Left the connector in a test chamber containing 2 kg/m³ talcum powder (particles less than 75 $\mu m)$ under a maximum decompression of 2 kPa for 8 hours.
- IP69K, Test Conditions (Unmated)
- * Water Resistance :
- Spray 80°C water at 8-10Mpa for 30 seconds in each of 4 angles from 10-15cm
- Left the connector in a test chamber containing 2 kg/m³ talcum powder (particles less than 75 μm) under a maximum decompression of 2 kPa for 8 hours.





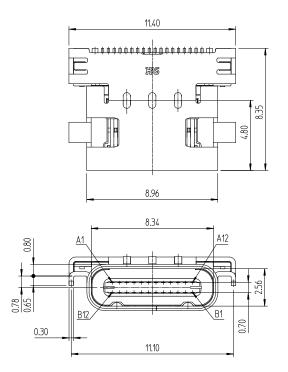
Standard Receptacle

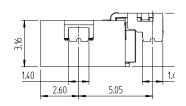
Mid-Mount, Right Angle Hybrid (SMT+THR*), 24pos., Supports 5Gbps & 5A, 8.35mm Depth

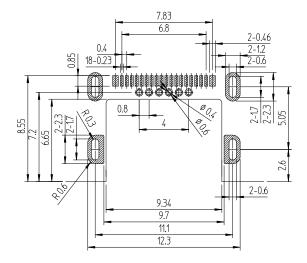


		Unit : mm
Part No.	HRS No.	Purchase Unit
CX70M-24P1	CL 0480-0304-0-00	1500pcs per reel

- TID No. 5,200,000,077 * THR: Through Hole Reflow







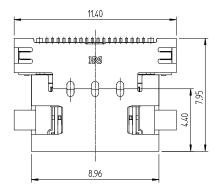
Mid-Mount, Right Angle Hybrid (SMT+THR*), 24pos., Supports 5Gbps & 5A, 7.95mm Depth

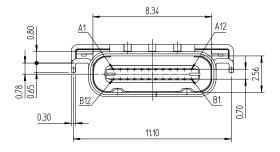


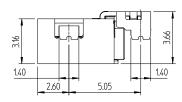
	Unit :	mm
Purchas	e Unit	

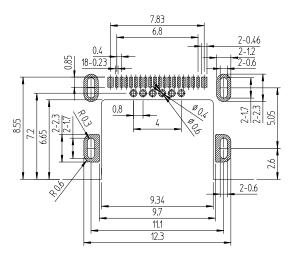
Part No.	HRS No.	Purchase Unit
CX70M-24P2	CL 0480-0329-0-00	1500pcs per reel

* THR: Through Hole Reflow









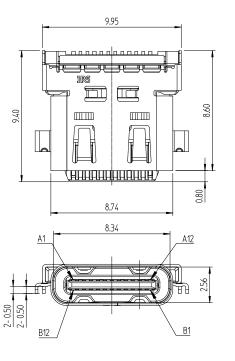
Mid-Mount, Right Angle Hybrid (SMT+THR*), 24pos., Supports 20Gbps & 6A, Shell Spring Design

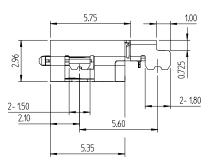


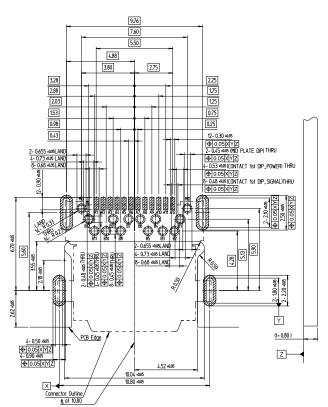
UI	ш	П	11	Ī

Part No.	HRS No.	Purchase Unit	
CX70M1-24P	CL 0480-0691-0-00	1400pcs per reel	

* THR: Through Hole Reflow





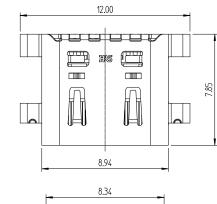


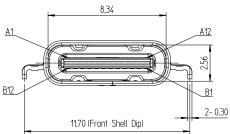
Mid-Mount, Right Angle (SMT Double-row), 24pos., Supports 20Gbps & 5A, Shell Spring Design

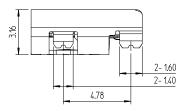


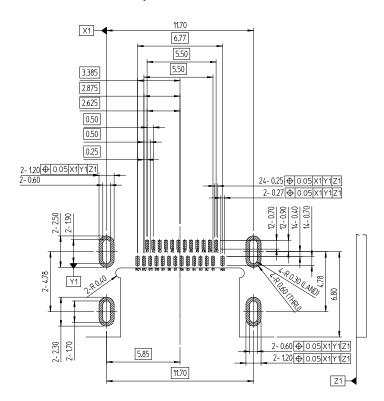
Unit : mm

Part No.	HRS No.	Purchase Unit
CX90M3-24P	CL 0480-0919-0-00	1500pcs per reel





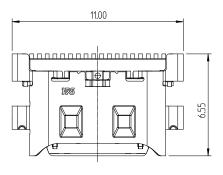


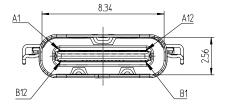


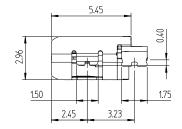
Mid-Mount, Right Angle (SMT Single-row), 16pos., Supports 480Mbps & 6A, Round Shell Type



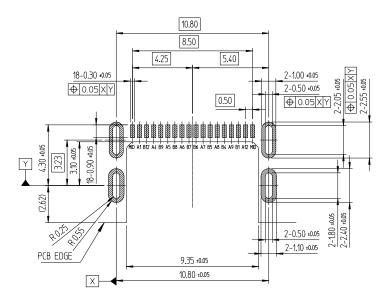
Unit : r		Unit : mm	
Part No.	HRS No.	Purchase Unit	
И-16P	CL 0480-0513-0-00	1600pcs per reel	







CX90M-16P

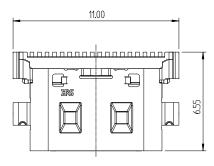


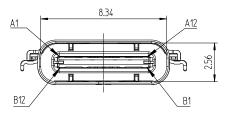
Mid-Mount, Right Angle (SMT Single-row), 16pos., Supports 480Mbps & 6A, Flat Shell Type

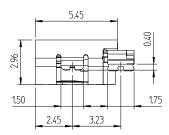


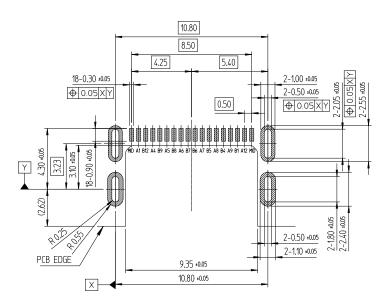
Init	

Part No.	HRS No.	Purchase Unit	
CX90MF-16P	CL 0480-0985-0-00	1600pcs per reel	









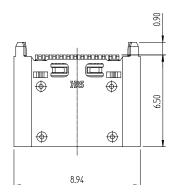
Top-Mount, Vertical (SMT), 24pos., Supports 20Gbps & 5A

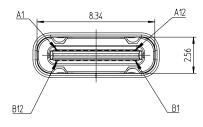


Unit : mm

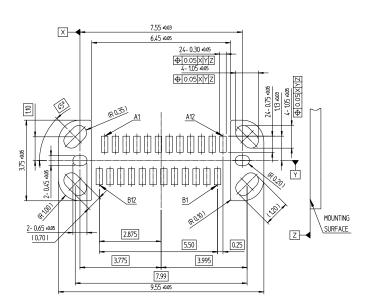
Part No.	HRS No.	Purchase Unit
CX80B1-24P	CL 0480-0625-0-00	600pcs per reel

- TID No. 5,200,000,701









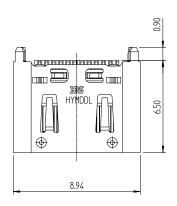
Top-Mount, Vertical (SMT), 24pos., Supports 20Gbps & 5A, Shell Spring Design

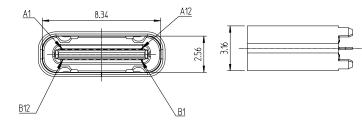


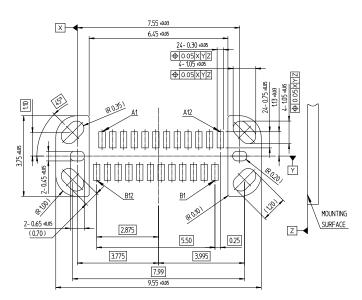
Unit : mm

Part No.	HRS No.	Purchase Unit
CX80B2-24P	CL 0480-0897-0-00	600pcs per reel

- TID No. 8295







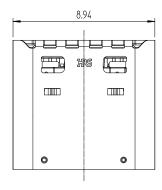
Top-Mount, Right Angle (SMT Double-row), 24pos., Supports 20Gbps & 5A, Shell Through-Hole Height: 0.6mm

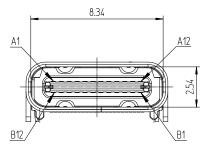


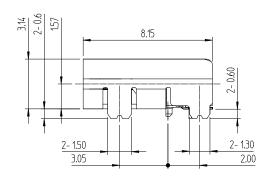
۱In	i+	mn
UH	Iι	111111

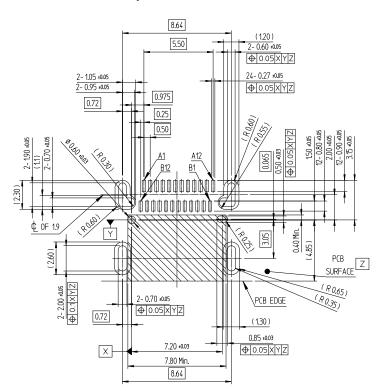
Part No.	HRS No.	Purchase Unit	
CX90B1-24P	CL 0480-0497-0-00	1500pcs per reel	

⁻ TID No. 5,200,000,499









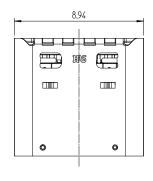
Top-Mount, Right Angle (SMT Double-row), 24pos., Supports 20Gbps & 5A, Shell Through-Hole Height: 1.2mm

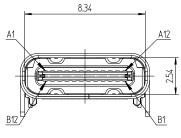


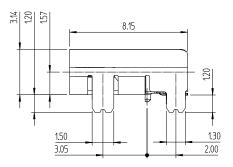
Unit : mm

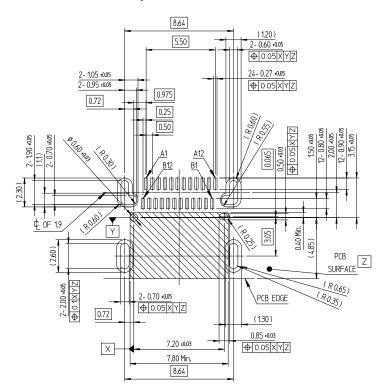
F	Part No.	HRS No.	Purchase Unit
CX90B1	B-24P	CL 0480-0809-0-00	1500pcs per reel

- TID No. 4626









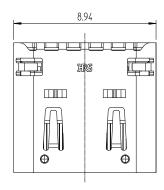
Top-Mount, Right Angle (SMT Double-row), 24pos., Supports 20Gbps & 5A, Shell Through-Hole Height: 1.2mm, **Shell Spring Design**

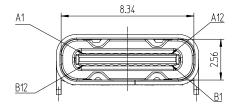


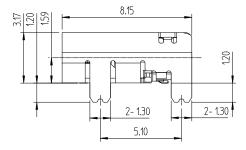
Unit: mm

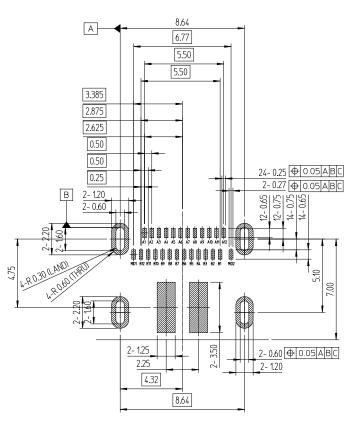
Part No.	HRS No.	Purchase Unit
CX90B2-24P	CL 0480-0889-0-00	1500pcs per reel

- TID No. 7365







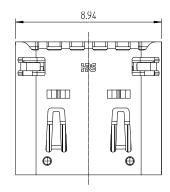


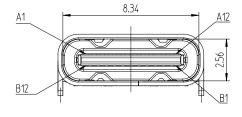
Top-Mount, Right Angle (SMT Double-row), 24pos., Supports 20Gbps & 5A, Shell Through-Hole Height: 0.6mm, Shell Spring Design

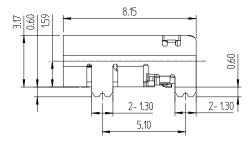


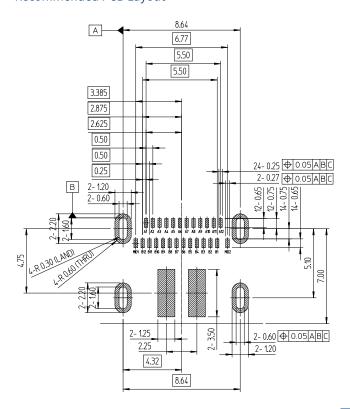
Unit: mm

Part No.	HRS No.	Purchase Unit
CX90B2-24P1	CL 0480-1058-0-00	1500pcs per reel







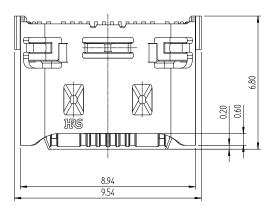


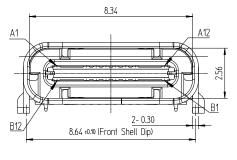
Top-Mount, Right Angle (SMT Single-row), 16pos., Supports 480Mbps & 5A, Round Shell Type

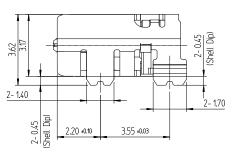


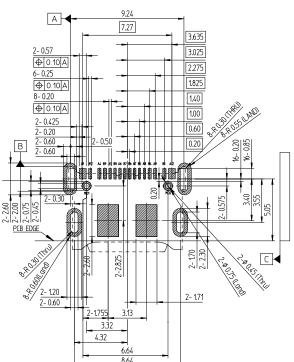
Unit: mm

Par	t No.	HRS No.	Purchase Unit
CX90B-16P		CL 0480-0755-0-00	1500pcs per reel









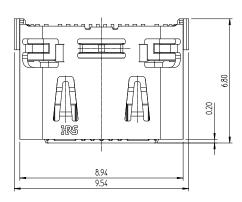
Top-Mount, Right Angle (SMT Single-row), 16pos., Supports 480Mbps & 5A, Shell Spring Design, Flat Shell Type

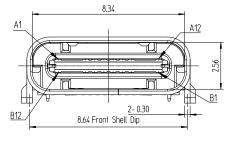


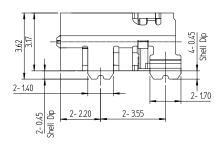
Unit : mm

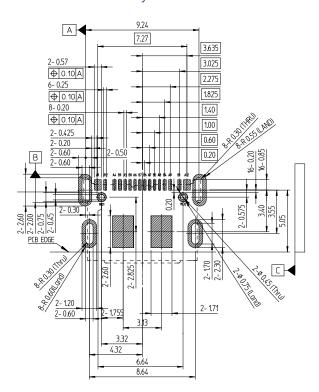
Part No.	HRS No.	Purchase Unit
CX90B-16P1	CL 0480-0986-0-00	1500pcs per reel

- TID No. 9312









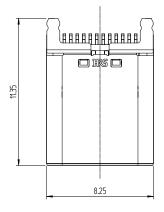
Plug

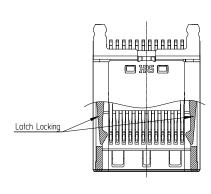
Top-Mount, Vertical (SMT), 24pos., Supports 20Gbps & 5A, With Lock Latch

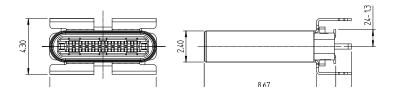


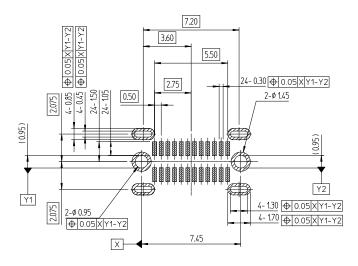
			Unit : mm
Part No.	HRS No.	Remarks	Purchase Unit
CX81B-24S	CL 0480-1044-0-00	With Lock Latch	400pcs per reel

- PCB Mounting Type The CX81B-24S and CX81B-24S1 have the same dimensions except with or without a lock latch.









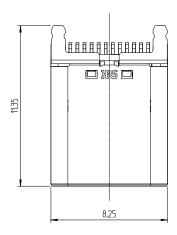
Top-Mount, Vertical (SMT), 24pos., Supports 20Gbps & 5A, Without Lock Latch

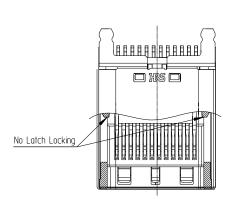


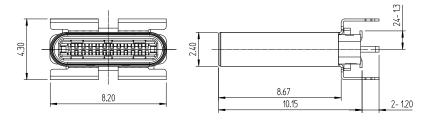
Unit: mm

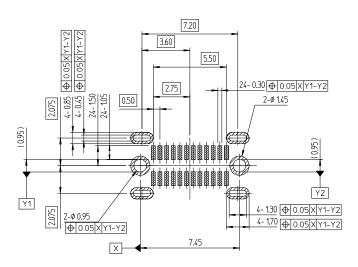
Part No.	HRS No.	Remarks	Purchase Unit
CX81B-24S1	CL 0480-1110-0-00	Without Lock Latch	400pcs per reel

- PCB Mounting Type The CX81B-24S and CX81B-24S1 have the same dimensions except with or without a lock latch.







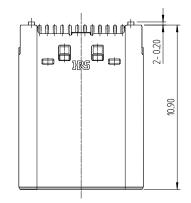


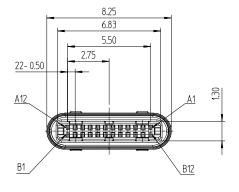
Plug Unit, Paddle Card (SMT Double-row), 24pos., Supports 20Gbps $\&\,5A$



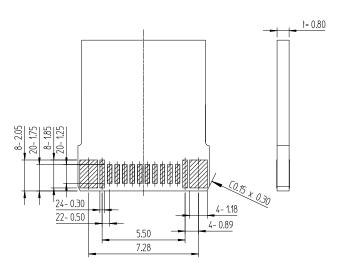
		Unit : mm
Part No.	HRS No.	Purchase Unit
CX60-24S-UNIT	CL 0480-0465-0-00	150pcs per tray

- TID No. 5,200,000,291
- PCB Wire Soldering Type









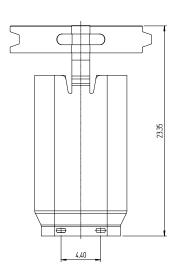
Plug Shell

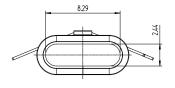



Unit : mm

Part No.	HRS No.	Purchase Unit
CX60-SLDA	CL 0480-0522-0-00	3000pcs per reel

- Cable Diameter: ø4.8







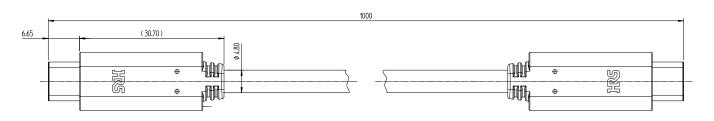
Cable Assembly, Slim Type, Cable Length 1m, 24pos., Supports 20Gbps & 5A



Unit	:	mm

Part No.	HRS No.	Purchase Unit
CX60-24S-1000-C1	CL 0480-0823-0-00	1pc per bag

- TID No. 5648

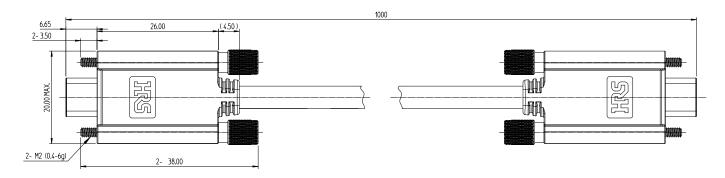


Cable Assembly, Screw Locking Type [Dual Screw], Cable Length 1m, 24pos., Supports 20Gbps & 5A



Unit: mm

Part No.	HRS No.	Purchase Unit	
CX60-24S-1000-CD	CL 0480-0777-0-00	1pc per bag	

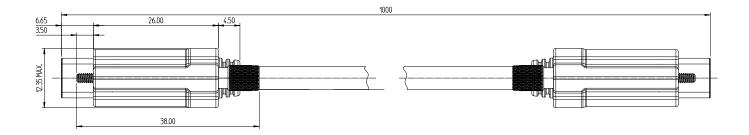


Cable Assembly, Screw Locking Type [Single Screw], Cable Length 1m, 24pos., Supports 20Gbps & 5A



Unit: mm

Part No.	HRS No.	Purchase Unit
CX60-24S-1000-CS	CL 0480-0778-0-00	1pc per bag



^{*}Screw locking type products comply with the "Universal Serial Bus Type-C Locking Connector Specification Revision 1.0". Please refer to the standard for details.

 $https://www.usb.org/sites/default/files/documents/usb_type-c_locking_connector_specification_rev_1_0_20160309_0.pdf$

Usage Precautions

- 1. Please handle connectors with care. Excessive external force may damage the connectors.
- 2. To extract the plug, hold the plug body itself and remove straight from the receptacle. Do not pull on the cable to extract the plug as this may damage the connector.
- 3. Due to the assembly process there may be some abrasions on the surface of the receptacle or plug. This does not have a negative impact on the performance of the product.
- 4. Since the surface of the receptacle is plated, the appearance may differ from lot to lot but this does not affect the product performance.

While Taking into Consideration

Specifications mentioned in this catalog are reference values.

When considering to order or use this product, please review the Drawing and Product Specifications sheets.

Use an appropriate cable when using the connector in combination with cables.

If considering usage of a non-specified cable, please contact your sales representative.

If assembly process is done by jigs & tools which are not identified by Hirose, the warranty of the product may be affected.

If considering usage for below mentioned applications, please contact your sales representative.

In cases where the application will demand a high level of reliability, such as automotive, medical instruments, public infrastructure, aerospace/defense etc. Hirose must review before assurance of reliability can be given.

HIROSE