ANT-916-CW-QW - ACTIVE

TE Internal #: ANT-916-CW-QW

Terminal/Duck Antenna, Single Band, LPWAN / LoRaWAN, External Mount, Stud/Screw/Lug Mount, RP-SMA, Omnidirectional,

Single Port, Gain 0 < 3 dBi

View on TE.com >



Antennas



Wireless Application: LoRaWAN, LPWAN, Wi-Fi

Mounting Location: External

Mounting Type: Stud/Screw/Lug Mount

Frequency Category: 902 – 930 Antenna Type: Terminal/Duck

Features

Product Type Features

Antenna Termination	RP-SMA
Antenna Product Type	Antenna

Configuration Features

Antenna Style	Whip
Mounting Location	External
Antenna Type	Terminal/Duck
Band Type	Single Band
Port Configuration	Single Port

Electrical Characteristics

VSWR (Max)	<2.1:1
Impedance	50 Ω

Signal Characteristics

Gain (Max)	1.6 dB
Frequency Band	915 MHz
Frequency Category	902 – 930
Peak Gain	0 < 3 dBi

Body Features

D	12 [2 -[44107]
Product Weight	12.53 g[.44197 oz]



Mechanical Attachment	
Polarization	Linear
Mounting Type	Stud/Screw/Lug Mount
Dimensions	
Product Width	14.5 mm[.57 in]
Product Length	80.5 mm[3.17 in]
Product Height	0 mm[0 in]
Operation/Application	
Antenna Environment	Outdoor
Directionality	Omnidirectional
Industry Standards	

LoRaWAN, LPWAN, Wi-Fi

LoRaWAN, LPWAN

Product Compliance

Wireless Application

Primary Application

For compliance documentation, visit the product page on TE.com>

EU RoHS Directive 2011/65/EU	Compliant with Exemptions
EU ELV Directive 2000/53/EC	Not Yet Reviewed
China RoHS 2 Directive MIIT Order No 32, 2016	Restricted Materials Above Threshold
EU REACH Regulation (EC) No. 1907/2006	Current ECHA Candidate List: JUNE 2024 (241) Candidate List Declared Against: JUNE 2024 (241) SVHC > Threshold: Pb (4% in Component Part) Article Safe Usage Statements: Do not eat, drink or smoke when using this product. Wash thoroughly after handling. Recycle if possible and dispose of the article by following all applicable governmental regulations relevant to your geographic location.
Halogen Content	BFR/CFR/PVC Free, but Br/Cl >900 ppm in other sources.
Solder Process Capability	Not reviewed for solder process capability

Product Compliance Disclaimer

This information is provided based on reasonable inquiry of our suppliers and represents our current actual knowledge based on the information they provided. This information is subject to change. The part numbers that TE has identified as EU RoHS compliant have a maximum concentration of 0.1% by weight in homogenous materials for lead, hexavalent chromium, mercury, PBB, PBDE, DBP, BBP, DEHP, DIBP, and 0.01% for cadmium, or qualify for an exemption to these limits as defined in the Annexes of Directive 2011/65/EU (RoHS2). Finished electrical and electronic equipment products will be CE marked as required by Directive 2011/65/EU. Components may not be CE marked. Additionally, the part numbers that TE has identified as EU ELV compliant have a maximum concentration of 0.1% by weight in homogenous



materials for lead, hexavalent chromium, and mercury, and 0.01% for cadmium, or qualify for an exemption to these limits as defined in the Annexes of Directive 2000/53/EC (ELV). Regarding the REACH Regulations, TE's information on SVHC in articles for this part number is still based on the European Chemical Agency (ECHA) 'Guidance on requirements for substances in articles' (Version: 2, April 2011), applying the 0.1% weight on weight concentration threshold at the finished product level. TE is aware of the European Court of Justice ruling of September 10th, 2015 also known as O5A (Once An Article Always An Article) stating that, in case of 'complex object', the threshold for a SVHC must be applied to both the product as a whole and simultaneously to each of the articles forming part of its composition. TE has evaluated this ruling based on the new ECHA "Guidance on requirements for substances in articles" (June 2017, version 4.0) and will be updating its statements accordingly.

Compatible Parts



TE Part # CONREVSMA001-G RP-SMA Jack 50 Ohm PCB Through



TE Part # CONREVSMA002-SMD-G RP-SMA RA Jack 50 Ohm PCB Surface Mount



TE Part # L9000251-01 RP-SMA Jack 50 Ohm .062 PCB Edge Mount



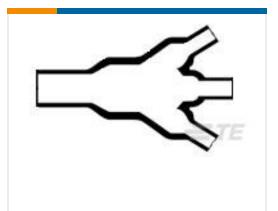
TE Part # L9000254-01 RP-SMA Jack 50 Ohm .031 PCB Edge Mount



Customers Also Bought



SLD CPC RCPT ASSY,11-4,REV SEX



TE Part #823646-000 462A011-3/42-0



TE Part #001-0012 ANTENNA,2.4/5.5 GHz Dipole,IP67



Antenna Whip 860-960MHz MagBase-




TE Part #ANT-MAG-B85-RPS Antenna Magnetic Base 85mm RG174 4M RPS



TE Part #CSA-RPSM-216-RSFB RP-SMA to RP-SMA 216mm RG174

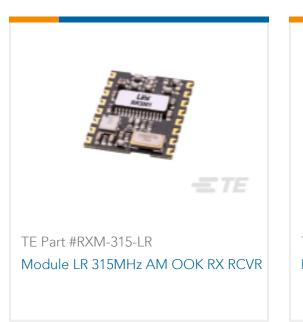



TE Part #HUM-A-900-PRO-CAS Module HUM-PRO-A 900MHz FHSS FM XCVR FCC



ENCODER MS IC CHIP RC PROTOCOL T&R







Documents

Product Drawings

Antenna 1/4 Wave Whip 916MHz

English

CAD Files

3D PDF

3D

Customer View Model

ENG_CVM_CVM_ANT-916-CW-QW_A.3d_igs.zip

English

Customer View Model

ENG_CVM_CVM_ANT-916-CW-QW_A.2d_dxf.zip

English

Customer View Model

ENG_CVM_CVM_ANT-916-CW-QW_A.3d_stp.zip

English

By downloading the CAD file I accept and agree to the **Terms and Conditions** of use.

Datasheets & Catalog Pages

ANT-916-CW-QW

English