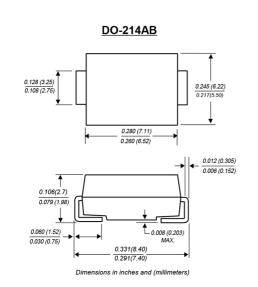


# **US5A THRU US5M**

SURFACE MOUNT ULTRA FAST RECTIFIER Reverse Voltage - 50 to 1000 Volts Forward Current - 5.0 Amperes



#### FEATURES

- The plastic package carries Underwriters Laboratory Flammability Classification 94V-0
- For surface mounted applications
- Low reverse leakage
- Built-in strain relief, ideal for automated placement
- High forward surge current capability
- High temperature soldering guaranteed: 250°C/10 seconds at terminals
- Glass passivated chip junction

#### **MECHANICAL DATA**

Case: JEDEC DO-214AB molded plastic body over passivated chip Terminals: Solder plated, solderable per MIL-STD-750, Method 2026 Polarity: Color band denotes cathode end Mounting Position: Any Weight : 0.22 gram

### MAXIMUM RATINGS AND ELECTRICAL CHARACTERISTICS

Ratings at 25°C ambient temperature unless otherwise specified. Single phase half-wave 60Hz, resistive or inductive load, for capacitive load current derate by 20%.

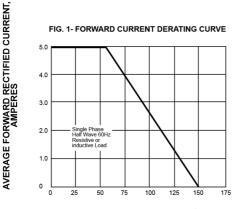
	SYMBOLS	US5A	US5B	US5D	US5G	US5J	US5K	US5M	UNITS
Maximum repetitive peak reverse voltage	Vrrm	50	100	200	400	600	800	1000	VOLTS
Maximum RMS voltage	Vrms	35	70	140	280	420	560	700	VOLTS
Maximum DC blocking voltage	VDC	50	100	200	400	600	800	1000	VOLTS
Maximum average forward rectified current at T∟=55°C	l(AV)				5.0				Amps
Peak forward surge current 8.3ms single half sine-wave superimposed on rated load (JEDEC Method)	IFSM				150.0				Amps
Maximum instantaneous forward voltage at 5.0A	Vf		1.0		1.4		1.85		Volts
Maximum DC reverse currentTa=25℃at rated DC blocking voltageTa=100℃	lr	10.0 250.0					μA		
Maximum reverse recovery time (NOTE 1)	trr	50			100			ns	
Typical junction capacitance (NOTE 2)	CJ	98			82		pF		
Typical thermal resistance	Reja	47.0						°C/W	
Operating junction and storage temperature range	TJ,TSTG	-65 to +150						°C	

Note: 1. Reverse recovery condition IF=0.5A, IR=1.0A, Irr=0.25A

2.Measured at 1MHz and applied reverse voltage of 4.0V D.C.

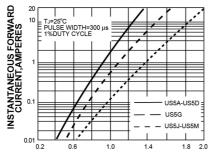


## RATINGS AND CHARACTERISTIC CURVES US5A THRU US5M



AMBIENT TEMPERATURE,°C

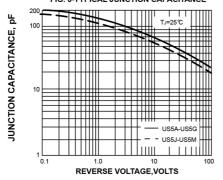


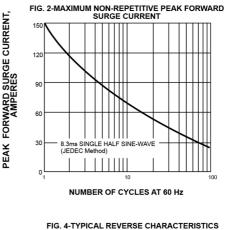


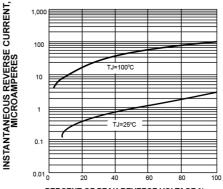
INSTANTANEOUS FORWARD VOLTAGE VOLTS



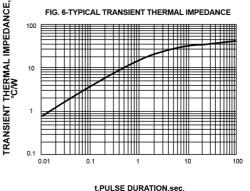








PERCENT OF PEAK REVERSE VOLTAGE,%



CHONGQING DABIAO ELECTRONIC TECHNOLOGY CO., LTD.